

Temperature dependent kinetic study of the gas phase reaction of ozone with 1-penten-3-ol, cis-2-penten-1-ol and trans-3-hexen-1-ol: Experimental and theoretical data

Carmen Kalalian, G. El Dib, H.J. Singh, P.K. Rao, Estelle Roth, Abdelkhaleq
Chakir

▶ To cite this version:

Carmen Kalalian, G. El Dib, H.J. Singh, P.K. Rao, Estelle Roth, et al.. Temperature dependent kinetic study of the gas phase reaction of ozone with 1-penten-3-ol, cis-2-penten-1-ol and trans-3-hexen-1-ol: Experimental and theoretical data. Atmospheric Environment, 2020, 223, pp.117306. 10.1016/j.atmosenv.2020.117306. hal-02472864

HAL Id: hal-02472864 https://univ-rennes.hal.science/hal-02472864v1

Submitted on 26 May 2020

HAL is a multi-disciplinary open access archive for the deposit and dissemination of scientific research documents, whether they are published or not. The documents may come from teaching and research institutions in France or abroad, or from public or private research centers. L'archive ouverte pluridisciplinaire **HAL**, est destinée au dépôt et à la diffusion de documents scientifiques de niveau recherche, publiés ou non, émanant des établissements d'enseignement et de recherche français ou étrangers, des laboratoires publics ou privés.

C.K. performed the experimental measurements to determine the experimental rate constants. G.E.D., H.J.S., P.K.R. performed the theoretical calculations. E.R. and A.C. supervised the work. All authors participated in the data analysis and discussion and help editing the last version of the manuscript.

Trans-3-hexen-1-ol

1 Temperature dependent kinetic study of the gas phase reaction of ozone with 1-Penten-2 3-ol, Cis-2-penten-1-ol and Trans-3-hexen-1-ol: experimental and theoretical data 3 C. Kalalian^{1*}, G. El Dib², H. J. Singh³, P. K. Rao³, E. Roth¹, A. Chakir ¹* 4 5 ¹ Groupe de Spectrométrie Moléculaire et Atmosphérique GSMA, UMR CNRS 7331, Université de Reims, 6 7 Moulin de la Housse B.P. 1039, 51687 Reims Cedex 2. 8 ² Univ Rennes, CNRS, IPR (Institut de Physique de Rennes) -UMR 6251, F-35000 Rennes, France ³Department of Chemistry, D.D.U. Gorakhpur University, Gorakhpur-273009, INDIA 9 10 11 **Abstract** C₅ and C₆ unsaturated alcohols are a family of biogenic volatile organic compounds (BVOC) 12 emitted in the atmosphere from vegetation in response to their injuries. In this work, we 13 14 report the first temperature dependent rate constants for the reaction of three unsaturated 15 alcohols: 1-penten-3-ol (1P3OL), cis-2-penten-1-ol (c-2P1OL) and tran-3-hexen-1-ol (t-16 3H1OL) with ozone in a pyrex reactor coupled to a FTIR spectrometer and to a GC/MS at four different temperatures (273, 298, 313 and 333 K), at atmospheric pressure, using a 17 relative method. The Arrhenius expressions obtained are (cm³ molecule⁻¹ s⁻¹): 18 $k_{1P3OL+O3} = (1.82 \pm 2.08) \times 10^{-16} exp (-(730 \pm 348) / T)$ 1-Penten-3-ol: $k_{c-2P10L+O3} = (2.32 \pm 1.94) \times 10^{-15} \exp(-(902 \pm 265) / T)$ Cis-2-penten-1-ol: $k_{t-3H10L+O3} = (1.74 \pm 1.65) \times 10^{-15} \exp(-(1020 \pm 300) / T)$ Trans-3-hexen-1-ol: 19 The studied reactions were also explored theoretically using computational methods based 20 on quantum chemical theory characterizing the intermediates, transition states and the 21 subsequent formation of reaction products. The rate constants were calculated at room 22 temperature employing a modified transition-state theory (MTST). Both results obtained 23 experimentally and theoretically, were discussed in terms of structure-reactivity 24 relationships and temperature dependence. Tropospheric lifetimes of the investigated species 25 with respect to ozone are calculated. The obtained results showed that these species are not persistent towards ozonolysis process. 26 27 Keywords: biogenic volatile organic compounds (BVOC); unsaturated alcohols; 28 29 ozonolysis; rate constants; DFT method, tropospheric lifetimes

¹* Corresponding authors: **Carmen KALALIAN**, <u>carmenkalalian@hotmail.com</u>; **Abdelkhaleq CHAKIR**, abdel.chakir@univ-reims.fr

1. Introduction

Unsaturated alcohols are a category of oxygenated BVOCs with an atmospheric concentration of the order of few ppbv, particularly C₅ and C₆ unsaturated alcohols. Most plants are affected by this type of emission caused by their wounds (Davis et al., 2007, Grosjean et al., 1993, Grosjean and Grosjean, 1995, Lin et al., 2016). Hexenol and related compounds give the green leaf odor when the lawn is mown or when the leaves begin to rot. Hexenol can as well protect injured plants from pathogenic attack (Fuentes et al., 2000). Moreover, several C₅ oxygenated compounds derived from α-linoleic acid can be emitted from vegetation for microbiological protection purposes. These compounds include 1-penten-3-ol and 2-penten-1-ol, emitted by various plants (Davis et al., 2007; Fisher et al., 2003; Heiden et al., 2003; Karl et al., 2001; Kirstine et al., 1998). The emission of these compounds by a wide variety of vegetation suggests that they are a significant source of BVOCs in the atmosphere. It is therefore important to quantify their emission rate as well as their atmospheric reactivity in order to evaluate their contribution to the formation of other atmospheric oxidants.

In the atmosphere, in the gas phase, these unsaturated oxygenated BVOCs are likely to be removed by reactions with atmospheric oxidants (OH, O₃, Cl and NO₃). Dry and wet deposition pathways may also be considered. These atmospheric transformations generate secondary pollutants namely photolabile carbonyl compounds, secondary organic aerosols (SOA) and ozone production at regional and continental scales (Coates and Butler, 2015; Jenkin and Hayman, 1999).

The atmospheric oxidation of unsaturated alcohols by OH radicals has been relatively well studied (Davis and Burkholder, 2011; Gibilisco et al., 2013; Le Calvé et al., 2000; Mellouki et al., 2003; Orlando et al., 2001; Papagni et al., 2009). However, studies of the atmospheric degradation of unsaturated alcohols (> C₄) by ozone are scarce or non-existent, especially those depending on temperature. To date, two studies concerning the ozonolysis of a C₆ unsaturated linear alcohol, trans-3-hexen-1-ol exist in the literature and only at room temperature (Gibilisco et al., 2015a; Lin et al., 2016). Gibilisco et al., (2015a) performed their study in a 480L environmental chamber coupled to a FTIR spectrometer using the relative method, while Lin et al., (2016) carried out their experiments in a 150L teflon chamber coupled to GC/FID using the absolute mode. Moreover, the reactivity of two C₅ unsaturated alcohols, cis-2-penten-1-ol and 1-penten-3-ol, with ozone was studied by

Grosjean and Grosjean, (1994) and by O'Dwyer et al., (2010) at room temperature and at atmospheric pressure, in the absolute mode using FTIR and GC/MS.

To complete the above studies and enrich the kinetic databases, we chose to evaluate the rate constants of the ozonolysis of three unsaturated alcohols (1-penten-3-ol (1P3OL), cis-2-penten-1-ol (c-2P1OL) and trans-3-hexen-1-ol (t-3H1OL) over the temperature range of 273 to 333 K, at atmospheric pressure, in the presence of cyclohexane as an OH scavenger, using the relative method. This study was performed in a 63L pyrex reactor coupled to a FTIR spectrometer and to a GC/MS. To the best of our knowledge, this work provides the first temperature-dependent kinetic study for the ozonolysis of 1-Penten-3-ol, Cis-2-penten-1-ol, and Trans-3-hexen-1-ol.

The reactions of the unsaturated alcohols with ozone and the reaction sequence has been also explored theoretically for the first time, using computational methods based on quantum chemical theory characterizing the intermediates, transition states and the subsequent formation of reaction products. The studied reactions are:

$$O_3 + 1P3OL \rightarrow products$$
 $k_{1P3OL+O3}$ (1)

$$O_3 + c-2P1OL \rightarrow products$$
 $k_{c-2P1OL+O3}$ (2)

$$O_3 + t-3H1OL \rightarrow products$$
 $k_{t-3H1OL+O3}$ (3)

2. Experimental section

2.1. Experimental set-up

Kinetic measurements of the reactions of ozone with 1P3OL, c-2P1OL and t-3H1OL were carried out in a 63 L tube, at four different temperatures: 273, 298, 313 and 333 K, at atmospheric pressure, using a relative method. This device was described in detail in previous studies from our laboratory and only a brief discussion will be given (Al Rashidi et al., 2014; Kalalian et al., 2017; Laversin et al., 2016; Messaadia et al., 2013). In short, it is a triple jacket Pyrex cell 200 cm long with an internal diameter of 20 cm, inside which there are gold-coated mirrors to vary the optical path. The optical path used in this work was 56 m. A circulation of fluid (water or ethanol) between the first and the second jacket allows working in a wide temperature range (233-373K). The pressure can vary between few mTorr to 1000 Torr. This cell is coupled to a FTIR spectrometer (Bruker Equinox 55) operating in

the spectral range of 4000 to 400 cm⁻¹ with a spectral resolution between 0.5 and 2 cm⁻¹ as well as to a GC/MS.

Ozone was generated using an ozonizer. The ozone generator consists of a double-walled pyrex cylinder placed between two copper electrodes, connected to a KIKUSUI-PCCR 500LE high frequency generator, having a single-phase output with a nominal capacity of 500 VA. Ozone was produced by dissociation of oxygen flowing between the two electrodes. The ozone-oxygen mixture was diluted with dry air at the exit of the ozonizer and directed to a cylindrical Pyrex cell 12 cm in length, designed to measure in the UV and thus control the amount of ozone introduced into the reactor tube. In our experiments, ozone concentration was measured at 270 nm using an Avaspec CCD camera.

The studied alcohols and the references used were introduced into the reactor at concentrations of $(0.40-1.00) \times 10^{15}$ molecules cm⁻³. Cyclohexane, scavenger of OH radicals likely to form in the reactor, was added at concentrations of $(10-50) \times 10^{15}$ molecules cm⁻³. Once in the reactor, the ozone was then introduced with a continuous flow of 0.1 mL/ min (corresponding to a concentration of the order of 10^{12} molecules cm⁻³). The used reference compounds were: 2,3-dimethyl-1,3-butadiene for the FTIR measurements and 1-heptene or 1-penten-3-ol for the GC/MS measurements (example given in **Figure S-1**).

For the FTIR measurements, IR spectra were recorded every 45 seconds. Each spectrum is an accumulation of 30 spectra. The experiment lasts about one to three hours. The IR bands specific to each of the compounds studied were integrated so there was no overlap with the reference band and those of the reaction products formed. The integrated bands were: 930 - 950 cm⁻¹ for 1P3OL, 920 - 960 cm⁻¹ for c-2P1OL, 939 - 987 cm⁻¹ for t-3H1OL and 1574 - 1631 cm⁻¹ for the reference 2,3-dimethyl-1,3-butadiene.

In the case of the coupling with the GC/MS, an SPME fiber type polydimethylsiloxane (PDMS) was used for sampling. This fiber was exposed for 1 minute into the reactor. A sampling time of 1 minute seemed to be a good compromise between the characteristic time of kinetics and the thermodynamic equilibrium. Samples were taken every 10 min throughout the duration of the experiment.

The studied compounds were provided by Sigma Aldrich: 1-penten-3-ol (> 98 %), cis-2-penten-1-ol (\geq 96 %), trans-3-hexen-1-ol (97 %), cyclohexane (\geq 99 %), 2,3-dimethyl-1,3-butadiene (98 %), 1-heptene (97 %) and were used without further purification. As for the gases, they were provided by Air Liquide: Air (> 99.9999 %), O_2 (> 99.999 %), He (> 99.999 %).

123 2.2. Experimental data analysis

127

128

129

130

136

137

138

139

The compound and the reference are simultaneously subjected to ozonolysis, their wall loss effect and other pseudo first-order reactions. The set of reactions that take place in the reactor are:

Alcohol +
$$O_3 \rightarrow Products$$
 k_{O3} (I)

Alcohol
$$\rightarrow$$
 Products k_p (II)

$$\frac{-d[Alcohol]}{dt} = k_{03} [Alcohol]_g [O_3]_g + k_P [Alcohol]_g$$
 (Eq.1)

Reference
$$+ O_3 \rightarrow Products$$
 k_{ref} (IV)

Reference
$$\rightarrow$$
 Products k'_p (V)

$$\frac{-d[Reference]}{dt} = k_{Ref} [Reference]_g [O_3]_g + k'_P [Reference]_g$$
 (Eq.2)

[Alcohol]_g and [Reference]_g are the alcohol and the reference concentrations, $[O_3]_g$ is the gas phase ozone concentration, k_p and k'_p are the sum of first order or pseudo first order rate constants due to wall losses as well as secondary reactions for the studied alcohols and the reference compound.

131 Integration of Eqs 1 and 2 leads to the following relation:

$$\frac{1}{t}ln\left(\frac{[Alcohol]_0}{[Alcohol]_t}\right) = R\frac{1}{t}ln\left(\frac{[Reference]_0}{[Reference]_t}\right) + (k_P - Rk'_P)$$
(Eq.3)

- where $R = k_{O3} / k_{ref}$, k_{O3} and k_{ref} are the second order rate constants (cm³ molecule⁻¹ s⁻¹) of the alcohol and the reference with ozone, [Alcohol]₀ and [Reference]₀ are the alcohol and the reference initial concentrations at the initial time t_0 and [Alcohol]_t and [Reference]_t are that at reaction time t.
 - Since the unsaturated alcohols concentrations are proportional to the areas of the IR band or chromatographic peak, the plot of 1/t ln $(A_{0~alc}/A_{alc})$ as a function of 1/t ln $(A_{0~ref}/A_{ref})$ is a straight line whose slope corresponds to the ratio $R = k_{O3} / k_{ref}$, with $A_{0~alc}$ and $A_{0~ref}$ corresponding to the areas of the alcohol and the reference bands at time t_0 and A_{alc} and

140 A_{ref} are that at time t. Multiplying this ratio by the rate constant of the known reference, k_{ref} , 141 we can determine the second-order rate constants of the ozonolysis of the studied alcohols 142 k_{O3} (in cm³ molecule⁻¹ s⁻¹). The ozonolysis reaction of the studied alcohols were repeated 3-143 4 times for each temperature (273, 298, 313 and 333K).

3. Computational method

144

145

146

147

148

149

150

151

152

153

154

155

156

157

158

159

160

161

162

163

164

165

166

167

All the electronic structure calculations were carried out at an IBM Cluster using Gaussian 09 suite of programs (Frisch et al., 2008). The geometry optimization of all the species involved in the reactions considered, the intermediates and their subsequent degradation products was carried out at DFT method using M06-2X functional in conjunction with the triple split valence polarized basis set 6-311++G(d,p) with diffuse functions added to heavy atoms. M06-2X functional is a meta hybrid density functional which incorporates 54% of HF exchange and proposed to yield reliable thermochemical and kinetic parameters involving main group elements when coupled with a suitably large basis set (Zhao and Truhlar, 2006, 2008). Computation of harmonic vibrational frequencies was made on the same level of theory to verify the nature of the corresponding stationary points. All the stable species were classified as minima on the corresponding potential energy surface (PES). These stable species were characterized by the presence of all real vibrational frequencies. The transitions states were located, and their existence was verified by the presence of only one imaginary frequency along the transition vector. The frequency calculations led to determine the electronic energy of the species concerned. Zero-point vibrational energy (ZPVE) of the respective species was also calculated at M06-2X/6-311++G(d,p) level and corrected by employing a correction factor of 0.95 (James et al., 2011). In order to ascertain the occurrence of the transition state, Intrinsic Reaction Coordinate (IRC) (Gonzalez and Schlegel, 1989) calculations in both directions (forward and reverse) were made in order to see that the transition was smooth from reactants to products via the transition state. IRC calculations were performed at the M06-2X/6-311++G(d,p) level of theory using 12 points each in forward and reverse directions at 0.1 amu^{1/2}-Bohr step size.

4. Results and Discussion

169

4.1. Determination of the rate constants experimentally

- 170 Rate constants of the reaction of ozone with 1P3OL, c-2P1OL and t-3H1OL were
- determined in the temperature range of 273 to 333 K, at atmospheric pressure, using the
- relative method. **Figs. 1-3** show the plots of $1/t \ln (A_0 \text{ alc}/A_{\text{alc}})$ as a function of $1/t \ln (A_0 \text{ alc}/A_{\text{alc}})$
- 173 _{ref}/A_{ref}) for the three unsaturated alcohols at different temperatures (273, 298, 313, 333K)
- obtained by FTIR (reference: 2,3-dimethyl-1,3-butadiene) and only at 298 K by SPME-
- 175 GC/MS (reference: 1-heptene). Good linearity is observed with correlation coefficients (r²)
- greater than 90% in accordance with **Eq. (3).**
- Ozonolysis rate constants, k_{O3} , obtained experimentally by the two analytical
- techniques FTIR and SPME-GC/MS, are presented in **Table 1**. The overall uncertainties on
- the second-order rate constants, k_{O3}, are calculated from the error propagation method at
- each temperature. The uncertainty is 14 to 18% for 1-penten-3-ol, 13 to 14% for cis-2-
- penten-1-ol and 15% for trans-3-hexen-1-ol.
- In order to establish the Arrhenius relationship, $\ln k_{O3}$ is plotted as a function of 1 /T
- for the three studied unsaturated alcohols (**Fig. 4**). The Arrhenius parameters can be deduced
- 184 from the slope and the intercept. In the temperature range 273-333K, the Arrhenius
- expressions of the studied unsaturated alcohols (cm³ molecule⁻¹ s⁻¹) are:

1-Penten-3-ol:
$$k_{1P3OL+O3} = (1.82 \pm 2.08) \times 10^{-16} \exp(-(730 \pm 348) / T)$$

Cis-2-penten-1-ol:
$$k_{c-2P1OL+O3} = (2.32 \pm 1.94) \times 10^{-15} \exp(-(902 \pm 265) / T)$$

Trans-3-hexen-1-ol:
$$k_{t-3H1OL+O3} = (1.74 \pm 1.65) \times 10^{-15} \exp(-(1020 \pm 300) / T)$$

- Uncertainties on the Arrhenius parameters (activation energy E_a and pre-exponential factor
- 187 A) were calculated using the weighted least squares method.

188 4.2. Error analysis on experimental determinations

- The overall error on the rate constants reported in this work arises from: (i) Random
- errors caused by unknown and unpredictable changes in the experiment that occur mainly in
- the measuring instruments. These errors are reduced by averaging several experiments and
- their contribution is lower than that of systematic errors. (ii) Systematic errors are due to

methodological, instrumental and personal errors. In this work, errors on the ozonolysis rate constants of unsaturated alcohols were determined using the error propagation:

195
$$\Delta k_{03} = k_{03} \times \left[\left(\frac{\Delta k_{ref}}{k_{ref}} \right)^2 + \left(\frac{\Delta \left(\frac{k_{03}}{k_{ref}} \right)}{\frac{k_{03}}{k_{ref}}} \right)^2 \right]^{1/2}$$
 (Eq. 4)

- Where Δ k_{ref} / k_{ref} and Δ (k_{O3} / k_{ref}) / (k_{O3}/ k_{ref}) are the relative errors on k_{ref} and k_{O3} / k_{ref}, respectively. The errors sources come mainly from:
- The error on k_{ref}: this value is given by the literature; it varies from 5 to 20% depending on the used reference.
 - The error on the determination of the ratio k_{O3} / k_{ref} : This parameter represents the slope of the plot 1/t ln [alcohol]₀/[alcohol] vs 1/t ln [ref]₀ / [ref] determined directly from the experimental points. The error on this parameter is mainly influenced by the analytical technique used to track reagent concentrations. The uncertainty on the slope k_{O3}/k_{ref} for the IR measurements mainly depends on errors related to the integration of the spectroscopic peak areas of the analyte and the reference. To minimize this error, 30 to 70 spectra were collected at different time intervals for each experiment. For SPME-GC/MS measurements, the experimental conditions are optimized such as the column temperature, the SPME fiber type, the exposure time in the reactor and the selection of the reference compound to have relatively intense chromatographic peaks. In addition, for each experiment, 3 to 4 runs were performed to minimize the error on the determination of the slope (k_{O3}/k_{ref}). The uncertainty on this parameter was calculated by the least square's method.

4.3. Electronic structure

It is a well-established fact that reactions of ozone with alkenes occur by the cycloaddition of ozone to the C=C double bond (Rao and Gejji, 2018, 2017a). A very high level calculation performed on ozone addition at the simplest alkene C₂H₄ concluded that Criegee mechanism is more pertinent as compared to De Moore mechanism (Gadzhiev et al., 2012). As a result, we followed the kinetics of the reactions of the three unsaturated alcohols with ozone to the formation of the primary ozonide (POZ). Theoretical studies performed on ozonolysis of alkenes such as ethene and isoprene have shown that the activation energies for such reactions proceeds with negative activation barrier (Olzmann et al., 1997; Zhang and Zhang, 2002). This implies that cycloaddition of ozone is likely to

- 223 occur through a Van der Waals complex prior to the transition state. Therefore, the
- 224 possibility of involvement of pre-reactive complexes in the entrance channel of the
- corresponding potential energy surface was considered in this work and the reaction under
- the following reaction sequence was explored.
- 1P3OL (A), c-2P1OL (B) or t-3H1OL (C) + $O_3 \rightarrow [Complex, RC] \rightarrow TS \rightarrow Primary$
- 228 Ozonide (POZ)

248

- The optimized geometries of all the species involved in the reactions of A, B and C
- with ozone are shown in **Fig. 5**. A few vital geometric parameters that are expected to be
- more critical during the reaction process are also listed on the figure. The detailed positional
- 232 coordinates of the atoms in the optimized geometries of the species involved during
- 233 reactions are given the **Supplementary Material (Table S1).** A detailed analysis of the
- optimized structures of the complexes reveal that the two interacting C----O bond of the
- 235 complex were found to be in the range of 2.750 2.937 Å. Such a long distance shows that
- the complexes are indeed a weak complex of the Van der Waals type.
- 237 The transition states possessed only one imaginary harmonic vibrational frequency as
- 238 280 i, 219 i and 248 i for transition states TS_A, TS_B and TS_C respectively (Supplementary
- 239 Material -Table S2) and can be classified as the first-order saddle point. The energy
- 240 profiles of the reactions of A, B and C with ozone are made with the zero-point corrected
- energy values obtained during frequency calculation and these are shown in Fig. 6. The
- computed energy values of the species concerned along with their zero-point energies are
- given in Supplementary Material (Table S2). In constructing the profiles, the energy
- values are presented with respect to the reactant molecules set to zero. The results show that
- 245 the calculated energy difference between the transition states and the reactants in reactions
- of O₃ with A, B and C are 0.16, -3.72 and -2.65 kcal/mol, respectively. Thus, we find that
- the cycloaddition of ozone on the species A is almost without barrier whereas on B and C it
- •

proceeds with a negative barrier. It is known that reactions occurring with negative

- activation barrier proceeds with the formation of pre-reactive complexes (Li et al., 2015;
- Olzmann et al., 1997; Rao and Gejji, 2017a, 2017b; Xie et al., 2015; Zhang and Zhang,
- 251 2002). A rigorous search for stable minima in the entrance channel of the respective
- 252 potential energy surface was therefore performed. During the search on a relaxed PES the
- 253 stable minima RC_A, RC_B and RC_C corresponding to each reaction were found whose
- optimized geometries are also shown in **Fig. 5**. The energy profiles plotted in **Fig. 6** show
- 255 that the pre-reaction complexes are stabilized by an energy of the amount of 3.72, 5.09 and

5.25 kcal/mol with respect to the corresponding reacting species in reactions with A, B and C, respectively. In order to confirm that the reactions proceeded through a pre-reactive complex, the IRC calculations performed at M06-2X/6-311++G(d,p) level of theory along the reaction path in both the directions of the transition state as shown in **Fig. 7** were analyzed. The analysis showed that the reactant side indeed represented the vdW and the transition from vdW to the primary ozonides was smooth.

4.4. Thermochemical analysis and Rate Constants

The reaction energies involved during the reaction of ozone with A, B and C are calculated. The results show that the formation of primary ozonides are highly exothermic (ΔH^0_{298} : A + O₃ = -74.76; B + O₃ = -76.56 and C + O₃ = -72.84 kcal/mol and highly exogeric with the respective ΔG^0_{298} values of -61.08, -61.29 and -59.27 kcal/mol). This shows that the formation of primary ozonide is spontaneous and the most probable one.

The entrance channel of the potential energy surface (PES) is attractive and this leads to the formation of weak Van der Waals complexes for reactions of ozone with titled alcohols. The reaction under such a circumstance occurs with a negative activation barrier. The reaction complex further proceeds to form primary ozonide through the transition state. During the present study a modified transition state theory (MTST) was employed to calculate the rate constants of the reactions considered (Krasnoperov et al., 2006). It is assumed that the reactions with negative energy barrier proceed in two steps. In the first step, reactants form a complex, which is in microcanonical equilibrium with the reactant molecules at all energy levels and the reaction occurs with the following sequence:

$$R_1 + R_2 \leftrightarrow [Reactive\ Complex,\ RC] \rightarrow TS \rightarrow POZ$$

In the above reaction sequence, R_1 is A, B or C and R_2 is O_3 . In the second step, the reaction complex decomposes to yield the reaction products and this step is the rate controlling step. Thus, the overall rate of the bimolecular reaction can be written as

Rate =
$$k_{RC}$$
 [RC] (Eq.5)

Where k_{RC} is the unimolecular rate of decomposition of the reaction RC \rightarrow Products and is given by the equation:

$$k_{RC} = \Gamma(T) \sigma \frac{k_b T}{h} \frac{Q_{TS}}{Q_{RC}} e^{-\frac{(E_{TS} - E_{RC})}{RT}}$$
 (Eq. 6)

In the above equation, $\Gamma(T)$ is the tunneling correction factor at a temperature T, σ is the reaction path degeneracy, k_b is Boltzmann's constant, T is temperature, h is Planck's constant, Q_{TS} and Q_{RC} are the molecular partition functions of the transition-state and the reaction complex respectively, $(E_{TS} - E_{RC})$ is the energy barrier between the transition-state and the reaction complex and R is the universal gas constant.

The unimolecular rate constant, k_{RC} can be calculated theoretically utilizing the quantum chemical methods by computing the partition functions of the transition state and the pre-reactive complex and the activation barrier $E_{TS}-E_{RC}$. Since the pre-reactive complex RC is statistically in equilibrium with the reacting species at all energy levels, the equilibrium concentration of the complex, RC can be calculated utilizing the statistical mechanical theory and can be written as

296
$$[RC] = \frac{Q_{RC}}{Q_{R1} \cdot Q_{R2}} [R_1][R_2]$$
 (Eq. 7)

285

286

287

288

289

290

291

292

293

294

295

300

301

302

303

304

305

306

307

308

309

310

311

312

313

314

315

Where Q_{R1} , Q_{R2} and Q_{RC} are the molecular partition functions of the reacting species and the complex. Thus, the rate of bimolecular reaction can be written as:

299 Rate =
$$k_{RC} [RC] = k_{RC} \cdot \frac{Q_{RC}}{Q_{R1} \cdot Q_{R2}} [R_1][R_2]$$
 (**Eq. 8**)

Hence, the effective bimolecular rate constant is given by $k_{RC} = \frac{Q_{RC}}{Q_{RL}, Q_{R2}}$. The reaction path degeneracy σ is generally taken to be unity for the unimolecular reactions. The tunneling correction factor $\Gamma(T)$ has been estimated using Wigner's method (Wigner, 1932) and this has been found to be very close to unity in each of the reactions considered during the present study. Thus, concluded that tunneling is insignificant during the reactions considered. The calculated bimolecular rate constants of the reactions considered during the present investigation come out to be : $(A) + O_3$, 0.2×10^{-17} cm³ molecule⁻¹ s⁻¹; $(B) + O_3$, $1.48 \times 10^{\text{-}17} \text{ cm}^3 \text{ molecule}^{\text{-}1} \text{ s}^{\text{-}1}; \text{ (C)} + \text{O}_3 \text{ } 1.5 \times 10^{\text{-}17} \text{ cm}^3 \text{ molecule}^{\text{-}1} \text{ s}^{\text{-}1} \text{ having apparent}$ activation energies of 3.88, 1.37 and 2.60 kcal/mol respectively. Although the computed activation energy of the reaction $1P3OL + O_3$ is higher than the experimental one, the values for the other two reactions considered during the present study are quite comparable with the experimentally determined values (Table 3). As a result, the rate constants evaluated using quantum mechanical method for reactions of ozone with 1P3OL, c-2P1OL and t-3H1OL are on the average 6-7 times lower than that of the experimental values (**Table 1**). Moreover, these calculations have highlighted the formation of a pre-reaction complex that leads to an activated complex.

4.5. Comparison with the literature

Experimental rate constants for the reaction of ozone with 1P3OL, c-2P1OL and t-3H1OL, determined in this work were compared with those found in the literature at room temperature (Table 1). The average room temperature rate constants obtained in FTIR and GC/MS are $(\times 10^{-17} \text{ cm}^3 \text{molecule}^{-1} \text{s}^{-1})$: (1.68 ± 0.32) for 1P3OL, (10.50 ± 1.99) for c-2P1OL and (6.24± 1.37) for t-3H1OL. Grosjean and Grosjean (1994) studied the kinetics of ozonolysis of 1P3OL and c-2P1OL using the absolute method and reported an ozonolysis rate constant of $(1.79 \pm 0.18) \times 10^{-17}$ cm³molecule⁻¹s⁻¹ for 1P3OL and $(16.90 \pm 2.49) \times 10^{-17}$ cm³ molecule⁻¹s⁻¹ for c-2P1OL at room temperature. More recently, O'Dwyer et al., (2010) used the absolute method to determine an ozonolysis rate constant of $(1.64 \pm 0.15) \times 10^{-17}$ cm³ molecule⁻¹s⁻¹ for 1P3OL and $(11.50 \pm 0.66) \times 10^{-17}$ cm³molecule⁻¹s⁻¹ for c-2P1OL at room temperature. For 1P3OL, the obtained average ambient rate constant is in a good agreement with the available literature with a difference of about 6% with Grosjean and Grosjean (1994) and 2% with O'Dwyer et al. (2010). In the case of c-2P1OL, ~38% discrepancy is observed with Grosjean and Grosjean (1994). However, the rate constant determined by O'Dwyer et al. (2010) at room temperature is in a very good agreement with our average rate constant(~9%). Our determinations are closer to those of O'Dwver et al. (2010) and the observed difference lies in our uncertainties' domain.

Gibilisco et al., (2015b) determined an ozonolysis rate constant of t-3H1OL of (5.83 \pm 0.86)×10⁻¹⁷ cm³ molecule⁻¹s⁻¹ at room temperature using the relative method while Lin et al., (2016) determined a rate constant of (6.19 \pm 0.72) × 10⁻¹⁷ cm³ molecule⁻¹s⁻¹ at room temperature using the absolute method. These two determinations are in good agreement with the average room temperature rate constant determined in this study with a difference of about 7% and <1%, respectively.

As can be seen in **Table 1**, the Structure-Activity Relationship calculations (SAR) for the ozonolysis of 1P3OL, c-2P1OL and t-3H1OL, obtained by McGillen et al. (2011), are in a good agreement with the obtained experimental rate constants. The calculated rate coefficients were (10⁻¹⁷ cm³ molecule⁻¹s⁻¹): 1.79 for 1P3OL, 16.8 for c-2P1OL and 6.38 for c-3H1OL.

4.6. Structure effect

Under atmospheric conditions (T = 298 K and P = 760 Torr), the kinetics of the ozonolysis of the three unsaturated alcohols appear to be relatively sensitive to their structure. Indeed, both experimental and theoretical works show that the reactivity of O_3

with 1P3OL is lower than that with c-2P1OL and t-3H1OL (**Table 1**). Our results show that the unsaturated alcohol whose double bond is mono-substituted (1P3OL) is less reactive than the unsaturated alcohols with di-substituted olefinic bond (c-2P1OL) and (t-3H1OL). In addition, the comparison of the ozonolysis rate constant of c-2P1OL with that of t-3H1OL shows that the position of the OH-group impacts the ozonolysis kinetics.

In order to extract structure-reactivity trends, the experimental rate constants of the reaction of ozone with 1P3OL, c-2P1OL and t-3H1OL were compared with those of other C_3 - C_6 unsaturated alcohols found in the literature (**Table 2**). From this table the following points emerge:

- The kinetics of ozonolysis are mainly influenced by the substitution degree of the double bond. It increases with the number of substituents. This finding is expected since the ozonolysis reaction occurs by electrophilic addition of ozone to the double bond. As a result, the reactivity should increase with the number of hydroxyalkyl substituents.
- In the case of mono-substituted unsaturated alcohols, with the exception of 3-methyl-1-buten-3-ol, the nature of the hydroxy alkyl substituent has no influence on the ozonolysis kinetics.
- In the case of di-substituted C_4 - C_6 unsaturated alcohols, the presence of an -OH group in the beta position seems to enhance the rate constant more than in the gamma position where the OH group is further from the double bond. So, 2-buten-1-ol and cis-2-penten-1-ol with OH in β -position are more reactive than trans-3-hexen-1-ol and cis-3-hexen-1-ol with OH in γ -position, with the exception of trans-2-hexen-1-ol where its rate constant is of the same order of that of trans 3-hexen-1-ol. The SAR calculation obtained by McGillen et al. (2011) also predicts a much faster rate constant for c-2P1OL than for t-3H1OL.

In order to evaluate the effect of the hydroxyl group (-OH) on the reactivity of unsaturated organic compounds, the kinetic results obtained in this study and previous studies found in the literature are compared to those reported for their homologous alkenes (**Table 2**). It is found that C_3 - C_5 unsaturated alcohols with a mono-substituted C = C bond are slightly more reactive than their homologous alkenes with the exception of 3-methyl-1-buten-3-ol. This observation is unexpected because the presence of an hydroxyl group exerts an attracting effect which can reduce the electronic density of the double bond deactivating the ozone addition. However, the reactivity of C_4 - C_6 di-substituted alcohols is relatively

lower than that of their homologous alkene with the exception of 2-buten-1-ol. This can be explained by the attraction effect of the hydroxyl group.

4.7. Temperature effect

Ozonolysis rate constants determined in this study show a low positive temperature dependence. Taken into account uncertainties, activation energy E_a for the ozonolysis of the three unsaturated alcohols are of the same order of magnitude. The position of the double bond and the OH group do not have much impact on this parameter. On the other hand, the pre-exponential factor A is sensitive to the position of the double bond: the more the olefinic bond is substituted, the higher A is.

The kinetic parameters (E_a and A) determined in this work for unsaturated alcohols are compared with those of their corresponding alkenes. Since the kinetic parameters (E_a and A) are not available for trans-3-hexene, the homologous alkene of t-3H1OL, the comparison is made with respect to trans-2-hexene (**Table 3**).

The ozonolysis activation energies of the unsaturated alcohols are slightly lower than those of their homologous alkenes, except for 1-penten-3-ol, whose activation energy is approximately two times lower. The pre-exponential factors for unsaturated alcohols are slightly lower than those of their homologous alkenes.

4.8. Atmospheric implications

The experimental rate constants obtained in this work were used to estimate the tropospheric lifetime of 1P3OL, c-2P1OL and t-3H1OL relative to ozone. To determine the main chemical pathways for the atmospheric removal of these compounds, their tropospheric lifetimes with respect to their reactions with OH, NO₃ and Cl radicals were determined. Tropospheric lifetimes are calculated using the expression: $\tau x = 1/k_x$ [x] where [X] is the average concentration of OH, Cl, NO₃, and O₃, and k_x the reactions rate constants with the oxidant X. The tropospheric lifetime values for the studied alcohols are summarized in **Table 4**.

A daily average global tropospheric concentration of 24 h of 1×10^6 molecules cm⁻³ (Atkinson et al., 1995; Finlayson-Pitts and Pitts, 2000) was used to calculate tropospheric lifetime due to OH-reaction, an average concentration of 10^{12} molecules cm⁻³ for ozone-reaction (Finlayson-Pitts and Pitts, 2000; Vingarzan, 2004), 3×10^9 for nitrate -reaction (Calvert et al., 2000) and 10^4 for chlorine atoms-reaction (Finlayson-Pitts and Pitts, 2000).

According to **Table 4**, it can de deduced that unsaturated alcohols are very reactive with respect to their reaction with OH, NO₃ and O₃ with tropospheric lifetimes of few minutes (13-36 min) to few hours (2-17h). Thus, their actual lifetimes depend mainly on the local chemical composition and the location of their emission sources. The calculated lifetimes can provide an order of magnitude of this parameter and get an idea of their atmospheric persistence.

5. Conclusion

The first temperature dependent rate constants for the reaction of the three unsaturated alcohols (1-penten-3-ol, cis-2-penten-1-ol and trans-3-hexen-1-ol) with ozone O_3 were determined using the relative method, in a pyrex reactor coupled to a FTIR spectrometer and to a GC/MS. The kinetic results showed a low positive temperature dependence over the temperature range 273-333 K. Activation energies E_a are of the same order of magnitude considering uncertainties. In fact, the position of the double bond and the OH group does not have much impact on this parameter. However, the pre-exponential factor A is sensitive to the position of the double bond.

The studied reactions were also explored theoretically for the first time using computational methods based on quantum chemical theory characterizing the intermediates, transition states and the subsequent formation of reaction products. The rate constants were calculated at room temperature employing modified transition-state theory (MTST). The rate constants obtained theoretically were found to be lower than those obtained experimentally but remain in the same order of magnitude.

Both experimental and theoretical works show that the rate constants for the reaction of unsaturated alcohols with ozone increase from a mono-substituted unsaturated alcohol to a di-substituted unsaturated alcohol. Unsaturated alcohols are very reactive with atmospheric lifetimes varying from few minutes with nitrate radicals to few hours with OH and O_3 .

Acknowledgment

The authors are very grateful to the INSU-LEFE CHAT program for the financial support.

Thanks are also due to the Head, Department of Chemistry, DDU Gorakhpur University for availing the computational facilities and to UGC for financial support to PKR under its startup grant.

	- 4	
- 1	_/	1
4	.4	4

145	References
+4)	17 C I C I C I I I C 2

- 446 Al Rashidi, M., El Masri, A., Roth, E., Chakir, A., 2014. UV spectra and OH-oxidation
- kinetics of gaseous phase morpholinic compounds. Atmos. Environ. 88, 261–268.
- 448 https://doi.org/10.1016/j.atmosenv.2014.01.057
- 449 Atkinson, R., Arey, J., Aschmann, S.M., Corchnoy, S.B., Shu, Y., 1995. Rate constants for
- 450 the gas-phase reactions of cis-3-hexen-1-ol, cis-3-hexenylacetate, trans-2-hexenal, and
- linalool with OH and NO₃ radicals and O₃ at 296, and OH radical formation yields from
- 452 the O₃ reactions. Int. J. Chem. Kinet. 27, 941–955. https://doi.org/10.1002/kin.
- 453 550271002
- 454 Avzianova, E.V., Ariya, P.A., 2002. Temperature-dependent kinetic study for ozonolysis of
- selected tropospheric alkenes. Int. J. Chem. Kinet. 34, 678–684. https://doi.org/
- 456 10.1002/ kin.10093
- 457 Calvert, J.G., Atkinson, R., Kerr, J.A., Madronich, S., Moortgat, G.K., Wallington, T.J.,
- 458 Yarwood, G., 2000. The mechanisms of atmospheric oxidation of the alkenes. Oxford
- 459 University Press, 2000, New York
- Davis, M.E., Burkholder, J.B., 2011. Rate coefficients for the gas-phase reaction of OH with
- 461 (Z)-3-hexen-1-ol, 1-penten-3-ol, (E)-2-penten-1-ol, and (E)-2-hexen-1-ol between 243
- and 404K. Atmos. Chem. Phys. 11, 3347–3358. https://doi.org/10.5194/acp-11-3347
- 463 2011
- Davis, M.E., Gilles, M.K., Ravishankara, A.R., Burkholder, J.B., 2007. Rate coefficients for
- the reaction of OH with (E)-2-pentenal, (E)-2-hexenal, and (E)-2-heptenal. Phys. Chem.
- 466 Chem. Phys. 9, 2240-8. https://doi.org/10.1039/b700235
- 467 Finlayson-Pitts, B.J., Pitts (Jr.), James, N.J., 2000. Chemistry of the Upper and Lower
- 468 Atmosphere: Theory, Experiments, and Applications. Academic Press, New York
- 469 Fisher, A.J., Grimes, H.D., Fall, R., 2003. The biochemical origin of pentenol emissions
- from wounded leaves. Phytochemistry 62, 159–163. https://doi.org/10.1016/S0031-
- 471 9422(02) 00521-6
- 472 Frisch, M.J., Trucks, G.W., Schlegel, H.B., Scuseria, G.E., Robb, M.A., Cheeseman, J.R.,
- Montgomery, J.A., Vreven Jr, T., Kudin, K.N., Burant, J.C., 2008. Gaussian 09,

- 474 revision B. 01, Gaussian, Inc., Wallingford, CT, 2009 Search PubMed;(b) NM O'Boyle,
- 475 AL Tenderholt and KM Langner. J. Comput. Chem 29, 839.
- 476 Fuentes, J.D., Lerdau, M., Atkinson, R., Baldocchi, D., Bottenheim, J.W., Ciccioli, P.,
- Lamb, B., Geron, C., Gu, L., Guenther, A., Sharkey, T.D., Stockwell, W., 2000.
- Biogenic Hydrocarbons in the Atmospheric Boundary Layer: A Review. Bull. Am.
- 479 Meteorol. Soc. 81, 1537–1575. https://doi.org/10.1175/1520-0477(2000)081<1537:
- 480 BHITAB>2.3.CO;25
- 481 Gadzhiev, O.B., Ignatov, S.K., Krisyuk, B.E., Maiorov, A.V., Gangopadhyay, S., Masunov,
- 482 A.E., 2012. Quantum chemical study of the primary step of ozone addition at the double
- 483 bond of ethylene. J. Phys. Chem. A 116, 10420–10434. https://doi.org/10.1134/
- 484 s0023158411060103
- 485 Gibilisco, R.G., Bejan, I., Barnes, I., Wiesen, P., Teruel, M.A., 2015a. FTIR gas kinetic
- study of the reactions of ozone with a series of hexenols at atmospheric pressure and
- 487 298 K. Chem. Phys. Lett. 618, 114–118. https://doi.org/10.1016/j.cplett.2014.11.003
- 488 Gibilisco, R.G., Bejan, I., Barnes, I., Wiesen, P., Teruel, M.A., 2014. Rate coefficients at
- 489 298K and 1atm for the tropospheric degradation of a series of C6, C7and C8biogenic
- 490 unsaturated alcohols initiated by Cl atoms. Atmos. Environ. 94, 564–572.
- 491 https://doi.org/ 10.1016/j.atmosenv.2014.05.050
- 492 Gibilisco, R.G., Blanco, M.B., Bejan, I., Barnes, I., Wiesen, P., Teruel, M.A., 2015b.
- 493 Atmospheric Sink of (E)-3-Hexen-1-ol, (Z)-3-Hepten-1-ol, and (Z)-3-Octen-1-ol:
- Rate Coefficients and Mechanisms of the OH-Radical Initiated Degradation. Environ.
- 495 Sci. Technol. 49, 7717–7725. https://doi.org/10.1021/es506125c
- 496 Gibilisco, R.G., Santiago, A.N., Teruel, M.A., 2013. OH-initiated degradation of a series of
- hexenols in the troposphere. Rate coefficients at 298K and 1atm. Atmos. Environ. 77,
- 498 358–364. https://doi.org/10.1016/j.atmosenv.2013.05.019
- 499 Gonzalez, C., Schlegel, B.H., 1989. An improved algorithm for reaction path following. J.
- 500 Chem. Phys. 90, 2154–2161. https://doi.org/10.1063/1.456010
- 501 Grosjean, E., Grosjean, D., Williams II, E.L., 1993. Rate constants for the gas□phase
- reactions of ozone with unsaturated alcohols, esters, and carbonyls. Int. J. Chem. Kinet.
- 503 25, 783–794. https://doi.org/10.1002/kin.550250909

- Grosjean, E., Grosjean, D., 1994. Rate Constants for the gas-phase reactions of Ozone with
- unsaturated Aliphatic Alcohols. Int. J. Chem. Kinet. 26, 1185–1191. https://doi.org
- 506 /https://doi.org/10.1002/kin.550261206
- 507 Grosjean, E., Grosjean, D., 1995. Rate constants for the gas □ phase reaction of C₅ C₁₀
- alkenes with ozone, Int J. Chem. Kinet. 27, 1045-1054, https://doi.org/10.1002/
- 509 kin.550271102
- 510 Grosjean, E., Grosjean, D., 1996. Rate constants for the gas phase reaction of ozone with
- 511 1,2 disubstituted alkenes, 28, 441-466, http://doi.org/10.1002/(SISI)/1097-4601(1996)
- 512 28:6<461::AID-KIN8>3.0.CO:2-T.
- James, W.H., Buchanan, E.G., Müller, C.W., Dean, J.C., Kosenkov, D., Slipchenko, L.V.,
- Guo, L., Reidenbach, A.G., Gellman, S.H., Zwier, T.S., 2011. Evolution of amide
- stacking in larger γ-peptides: Triamide H-bonded cycles. J. Phys. Chem. A 115, 13783–
- 516 13798. https://doi.org/10.1021/jp205527e
- Heiden, A.C., Kobel, K., Langebartels, C., Schuh-Thomas, G., Wildt, J., 2003. Emissions of
- oxygenated volatile organic compounds from plants part I: Emissions from
- lipoxygenase activity. J. Atmos. Chem. 45, 143–172. https://doi.org/10.1023/
- 520 A:1024069605420
- Kalalian, C., Roth, E., Chakir, A., 2017. Rate Coefficients for the Gas-Phase Reaction of
- Ozone with C5 and C6 Unsaturated Aldehydes. Int. J. Chem. Kinet. 50, 47–56. https://
- 523 doi.org/10.1002/kin.21139
- Karl, T., Fall, R., Jordan, A., Lindinger, W., 2001. On-line analysis of reactive VOCs from
- 525 urban lawn mowing. Environ. Sci. Technol. 35, 2926–2931. https://doi.org/10.1021/
- 526 es010637y
- 527 Kirstine, W., Galbally, I., Ye, Y., Hooper, M., 1998. Emissions of volatile organic
- compounds (primarily oxygenated species) from pasture. J. Geophys. Res. 103,
- 529 10605–10619. https://doi.org/https://doi.org/10.1029/97JD03753
- Klawatsch-Carrasco, N., Doussin, J.F., Carlier, P., 2004. Absolute rate constants for the gas-
- phase ozonolysis of isoprene and methylbutenol. Int. J. Chem. Kinet. 36, 152–156.
- 532 https://doi.org/10.1002/kin.10175
- Krasnoperov, L.N., Peng, J., Marshall, P., 2006. Modified transition state theory and

- negative apparent activation energies of simple metathesis reactions: Application to the
- reaction $CH_3 + HBr \rightarrow CH_4 + Br.$ J. Phys. Chem. A 110, 3110–3120. https://doi.org/
- 536 10.1021/jp054435q
- Laversin, H., El Masri, A., Al Rashidi, M., Roth, E., Chakir, A., 2016. Kinetic of the gas-
- phase reactions of OH radicals and Cl atoms with diethyl ethylphosphonate and triethyl
- phosphate. Atmos. Environ. 126, 250–257. https://doi.org/10.1016/j.atmosenv.
- 540 2015.11.057
- Le Calvé, S., Mellouki, A., Le Bras, G., Treacy, J., Wenger, J., Sidebottom, H., 2000.
- Kinetic studies of OH and O3reactions with allyl and isopropenyl acetate. J. Atmos.
- 543 Chem. 37, 161–172. https://doi.org/10.1023/A:1006499008759
- Li, G., Li, Q.S., Xie, Y., Schaefer, H.F., 2015. From Gas-Phase to Liquid-Water Chemical
- Reactions: The Fluorine Atom Plus Water Trimer System. Angew. Chemie Int. Ed. 54,
- 546 11223–11226. https://doi.org/10.1002/anie.201505075
- 547 Lin, X., Ma, Q., Yang, C., Tang, X., Zhao, W., Hu, C., Gu, X., Fang, B., Gai, Y., Zhang, W.,
- 548 2016. Kinetics and mechanisms of gas phase reactions of hexenols with ozone. RSC
- 549 Adv. 6, 83573–83580. https://doi.org/10.1039/C6RA17107A
- McGillen, M.R., Archibald, A.T., Carey, T., Leather, K.E., Shallcross, D.E., Wenger, J.C.,
- Percival, C.J., 2011. Structure-activity relationship (SAR) for the prediction of gas-
- phase ozonolysis rate coefficients: an extension towards heteroatomic unsaturated
- species. Phys. Chem. Chem. Phys. 13, 2842–2849. https://doi.org/10.1039/C0CP
- 554 01732A
- Mellouki, A., Le Bras, G., Sidebottom, H., 2003. Kinetics and Mechanisms of the Oxidation
- of Oxygenated Organic Compounds in the Gas Phase. Chem. Rev. 103, 5077–5096.
- 557 https://doi.org/10.1021/cr020526x
- Messaadia, L., El Dib, G., Lendar, M., Cazaunau, M., Roth, E., Ferhati, A., Mellouki, A.,
- Chakir, A., 2013. Gas-phase rate coefficients for the reaction of 3-hydroxy-2-butanone
- and 4-hydroxy-2-butanone with OH and Cl. Atmos. Environ. 77, 951–958. https://
- 561 doi.org/10.1016/j.atmosenv.2013.06.028
- O'Dwyer, M.A., Carey, T.J., Healy, R.M., Wenger, J.C., Picquet-Varrault, B., Doussin, J.F.,
- 563 2010. The gas-phase ozonolysis of 1-penten-3-ol, (Z)-2-penten-1-ol and 1-penten-3-
- one: Kinetics, products and secondary organic aerosol Formation. Zeitschrift fur Phys.

- 565 Chemie 224, 1059–1080. https://doi.org/10.1524/zpch.2010.6141
- Olzmann, M., Kraka, E., Cremer, D., Gutbrod, R., Andersson, S., 1997. Energetics, kinetics,
- and product distributions of the reactions of ozone with ethene and 2,3-dimethyl-2-
- butene. J. Phys. Chem. A 101, 9421–9429. https://doi.org/10.1021/jp971663e
- Orlando, J.J., Tyndall, G.S., Ceazan, N., 2001. Rate Coefficients and Product Yields from
- Reaction of OH with 1-Penten-3-ol, (Z)-2-Penten-1-ol, and Allyl Alcohol (2-Propen-1-
- ol). J. Phys. Chem. A 105, 3564–3569. https://doi.org/10.1021/jp0041712
- Papagni, C., Arey, J., Atkinson, R., 2009. Rate Constants for the Gas-Phase Reactions of
- 573 OHRadicals with a Series of Unsaturated Alcohols. J. Phys. Chem. A 113, 852–857.
- 574 https://doi.org/https://doi.org/10.1002/1097-4601(200102)33:2<142::AID-
- 575 KIN1007>3.0.CO;2-F
- Parker, J.K., Espada-Jallad, C., 2009. Kinetics of the Gas-Phase Reactions of OH and NO3
- Radicals and O3 with Allyl Alcohol and Allyl Isocyanate. J. Phys.chem A 113, 9814–
- 578 9824. https://doi.org/10.1021/jp9055939
- 579 Pfrang, C., Baeza Romero, M.T., Cabanas, B., Canosa-Mas, C.E., Villanueva, F., Wayne,
- R.P., 2007. Night-time tropospheric chemistry of the unsaturated alcohols (Z)-pent-2-
- en-1-ol and pent-1-en-3-ol: Kinetic studies of reactions of NO₃ and N₂O₅ with stress-
- induced plant emissions. Atmos. Environ. 41, 1652–1662. https://doi.org/10.1016/
- j.atmosenv.2006.10.034
- Pfrang, C., Martin, R.S., Canosa-Mas, C.E., Wayne, R.P., 2006. Gas-phase reactions of NO₃
- and N_2O_5 with (Z)-hex-4-en-1-ol,(Z)-hex-3-en-1-ol ('leaf alcohol'),(E)-hex-3-en-1-
- ol,(Z)-hex-2-en-1-ol and (E)-hex-2-en-1-ol. Phys. Chem. Chem. Phys. 8, 354–363.
- 587 https://doi.org/10.1039/B510835G
- Rao, P.K., Gejji, S.P., 2018. Atmospheric degradation of HCFO-1233zd(E) initiated by OH
- radical, Cl atom and O₃ molecule: Kinetics, reaction mechanisms and implications. J.
- Fluor. Chem. 211, 180–193. https://doi.org/10.1016/j.jfluchem.2018.05.001
- Rao, P.K., Gejji, S.P., 2017a. Molecular insights for the HFO-1345fz +X (X = Cl, O₃ or
- NO₃[rad]) reaction and fate of alkoxy radicals initiated by Cl: DFT investigations. J.
- 593 Fluor. Chem. 204, 65–75. https://doi.org/10.1016/j.jfluchem.2017.08.015
- 894 Rao, P.K., Gejji, S.P., 2017b. Kinetics and mechanistic investigations of atmospheric

595	oxidation of HFO-1345fz by OH radical: Insights from theory. J. Phys. Chem. A 121,
596	595-607. https://doi.org/10.1021/acs.jpca.6b11312
597	Rodríguez, A., Rodríguez, D., Garzón, A., Soto, A., Aranda, A., Notario, A., 2010. Kinetics
598	and mechanism of the atmospheric reactions of atomic chlorine with 1-penten-3-ol and
599	(Z)-2-penten-1-ol: an experimental and theoretical study. Phys. Chem. Chem. Phys. 12,
600	12245–12258. https://doi.org/10.1039/c0cp00625d
601	Vingarzan, R., 2004. A review of surface ozone background levels and trends. Atmos.
602	Environ. 38, 3431–3442. https://doi.org/10.1016/j.atmosenv.2004.03.030
603	Wegener, R., Brauers, T., Koppmann, R., Bares, S.R., Rohrer, F., Tillman, R., Wahner, A.,
604	Hansel, A., Wisthaler, A., 2007. Simulation chamber investigation of the reactions of
605	ozone with short-chained alkenes. J. Geophys. Res. Atmos. 112, 1-17. https://doi.org/
606	10.1029/2006JD007531
607	Wigner, E., 1932. On the quantum correction for thermodynamic equilibrium. Phys. Rev.
608	40, 749–759. https://doi.org/10.1103/PhysRev.40.749
609	Xie, H. Bin, Ma, F., Wang, Y., He, N., Yu, Q., Chen, J., 2015. Quantum Chemical Study on
610	·Cl-Initiated Atmospheric Degradation of Monoethanolamine. Environ. Sci. Technol.
611	49, 13246–13255. https://doi.org/10.1021/acs.est.5b03324
612	Zhang, D., Zhang, R., 2002. Mechanism of OH formation from ozonolysis of isoprene: A
613	quantum-chemical study. J. Am. Chem. Soc. 124, 2692-2703. https://doi.org/10.1021/
614	ja0115181
615	Zhao, Y., Truhlar, D.G., 2008. ChemInform Abstract: Density Functionals with Broad
616	Applicability in Chemistry. ChemInform 39, 157–167. https://doi.org/10.1002/chin.
617	200821274
618	Zhao, Y., Truhlar, D.G., 2006. A new local density functional for main-group thermo-
619	chemistry, transition metal bonding, thermochemical kinetics, and noncovalent
620	interactions. J. Chem. Phys. 125. https://doi.org/10.1063/1.2370993

Table 1: Rate constants of the ozonolysis of 1P3OL, c-2P1OL and t-3H1OL at different temperatures obtained experimentally by FTIR and SPME-GC / MS and theoretically using M06-2X/6-311+G(d,p) method.

Compounds		FITE SPMF-CC/MS		SPME-GC/MS		Theoretical calculation	Literature
1	$T (K)$ $R=k_{O3}/k_{ref}*$ $k_{O3} (\times 10^{17})**$		R=k _{O3} /k _{ref} *	k _{O3} (x10 ¹⁷)**	k ₀₃ (x10 ¹⁷)	k _{O3} (x10 ¹⁷)	
	273±2	0.81±0.04	1.24±0.24				-
1P3OL	298±2	0.63±0.04	1.61±0.21	1.52±0.20	1.75±0.25	0.20	1.79±0.18 a 1.64±0.15b 1.79c
	313±2	0.50±0.12	1.67±0.43	0)			-
	333±2	0.51±0.06	2.04±0.28	.01			-
	273±2	5.32±0.10	8.09±1.55	5			-
c-2P1OL	298±2	4.68±0.15	11.90±1.41	5.40±0.20	9.07±1.29	1.48	16.90±2.49 a 11.50±0.66b 16.80 c
	313±2	3.77±0.28	12.50±1.44				-
	333±2	3.86±0.03	15.40±1.13				-
	273±2	2.71±0.20	4.12±0.84				-
t-3H1OL	298±2	2.35±0.28	5.97±0.99	3.90±0.20	6.50±0.95	1.50	5.83±0.86 d 6.19±0.72 e 6.38c
	313±2	1.87±0.26	6.21±1.02				-
	333±2	2.05±0.08	8.20±0.68				-

a: (Grosjean and Grosjean. 1993); b: (O'Dwyer et al.. 2010); c: SAR calculations by (McGillen et al., 2011); d: (Gibilisco et al., 2015b); e: (Lin et al.. 2016).

^{* :} error= 2σ ; ** : uncertainties calculated by the error propagation method

Table 2: Comparison of the reactivity of C₃-C₆ unsaturated alcohols with ozone

ROH	k _{O3} (x10 ¹⁷ cm ³ molecule ⁻¹ s ⁻¹)	Homologous alkenes	$\begin{array}{c c} & k_{O3} (x10^{17} \\ cm^{3} molecule^{-1} s^{-1}) \end{array}$				
m	mono-substituted alcohol						
1-Propen-3-ol CH ₂ =CHCH ₂ OH			1.06±0.12				
1-Buten-3-ol CH ₂ =CHCH(OH)CH ₃	1.63±0.06 ^b	1-butene h 0.96±0.09					
1-Penten-3-ol* CH ₂ =CHCH(OH)CH ₂ CH ₃	1.68±0.32 °	1-pentene i	1.00±0.01				
3-Methyl-1-buten-3-ol CH ₂ =CHC(OH)(CH ₃) ₂	0.83±0.10 ^d	0 d 3-methyl-1- butene j 0.95±0.12					
	di-substituted alcohol						
2-Buten-1-ol CH ₃ CH=CHCH ₂ OH	25.00±4.00 b	Cis-2-butene h	12.90±1.13				
Cis-2-penten-1-ol * CH ₃ CH ₂ CH=CHCH ₂ OH	10.50±1.99 °	Cis-2-pentene i	12.82±0.45				
Cis-3-hexen-1-ol CH ₃ CH ₂ CH=CH ₂ CH ₂ CH ₂ OH	6.39±1.66 ° 10.50±0.70 °	Cis-3-hexene ^j	14.40±1.66				
Trans-3-hexen-1-ol * CH ₃ CH ₂ CH=CH ₂ CH ₂ CH ₂ OH	6.24±1.37	Trans-3- hexene ^j	15.70±2.49				
Trans-2-hexen-1-ol CH ₃ CH ₂ CH ₂ CH=CHCH ₂ OH	5.98±0.73 ^g	Trans-2- hexene ⁱ	21.50±0.54				

a: (Parker and Espada-Jallad, 2009), b:(Grosjean and Grosjean, 1994); c: This work, average of the two determinations by FTIR and SPME-GC/MS; d: (Klawatsch-Carrasco et al., 2004); e: (Atkinson et al., 1995); f: (Grosjean and Grosjean, 1994); g:(Gibilisco et al., 2015a) h:(Wegener et al., 2007); i: (Avzianova and Ariya, 2002); j:(Grosjean and Grosjean, 1996)

^{*:} average room temperature rate constant obtained by FTIR and GC/MS, uncertainty on this value was calculated using the error propagation method.

Table 1: Comparison of activation energies E_a and pre-exponential factors A of 1P3OL, c-2P1OL and t-3H1OL with their homologous alkenes.

Compounds	Activation energy E _a (J/mol)	$\begin{array}{c} A\times 10^{16} (cm^3\\ molecule^{-1}s^{-1}) \end{array}$	Homologous alkenes	Activation energy E _a (J/mol)	A × 10 ¹⁵ (cm ³ molecule ⁻¹ s ⁻¹)
1P3OL	6054 ± 2398	1.80 ± 1.67	1-pentene ^a	13 125 ± 669	1.70±0.10
c-2P1OL	7501 ± 2179	$23.\ 10 \pm 19.26$	Cis-2-pentene ^a	8 326 ± 293	3.70±0.17
t-3H1OL	8436 ± 2269	17.10 ± 14.74	Trans-2- hexene ^a	9672±222	7.60±0.18

a: (Avzianova and Ariya, 2002)

Table Error! No text of specified style in document.: Tropospheric lifetimes of 1P3OL, c-2P1OL and t-3H1OL with OH, O₃, NO₃ and Cl

Compounds	$ au_{\mathrm{OH}}^{\mathrm{a}}$	τ _{O3}	τ _{NO3} c	τ _{Cl}
1P3OL	4 h	17 h	7h	<mark>5 d</mark>
c-2P1OL	3 h	3 h	36 min	<mark>4 d</mark>
t-3H1OL	2 h	4 h	13min	3d

[OH] = 1×10^6 molecules cm⁻³ (average overall tropospheric concentration during 24h), $[O_3] = 10^{12}$ molecules cm⁻³, $[NO_3] = 3 \times 10^9$ and $[Cl] = 10^4$ molecules cm⁻³.

 \mathbf{a} : k (OH +1-penten-3-ol) and k (OH+cis-2-penten-1-ol) from Orlando et al. (2001); k (OH+ trans-3-hexen-1-ol) from Gibilisco et al. (2015).

b: this work

 \mathbf{c} : k (NO₃ + 1-penten-3-ol) and k (NO₃ + cis-2-penten-1-ol) from Pfrang et al. (2007); k (NO₃ + trans-3-hexen-1-ol) from Pfrang et al. (2006).

 \mathbf{d} : k (Cl + 1-penten-3-ol) and k (Cl + cis-2-penten-1-ol) from Rodríguez et al. (2010); k (Cl + trans-3-hexen-1-ol) from Gibilisco et al. (2014).

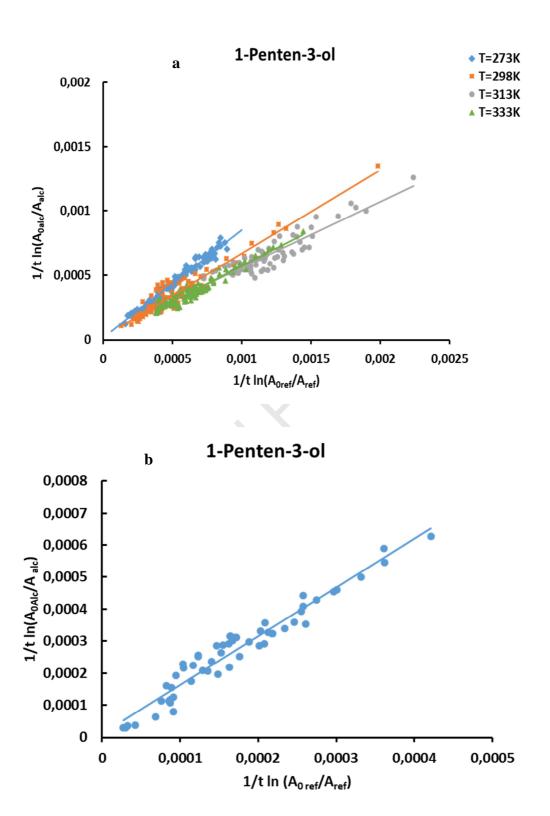
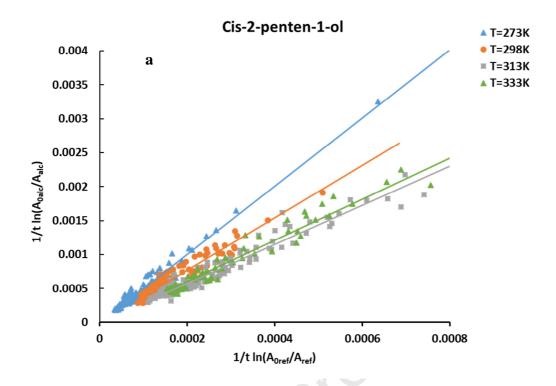


Fig. 1: Plot of l/t ln (A_{0alc} / A_{alc}) vs 1/t ln (A_{0ref} / A_{ref}) for the ozonolysis of 1P3OL at 273, 298, 313 and 333K obtained by FTIR (a) and at T = 298K by SPME -GC / MS (reference: 1-heptene) (b).



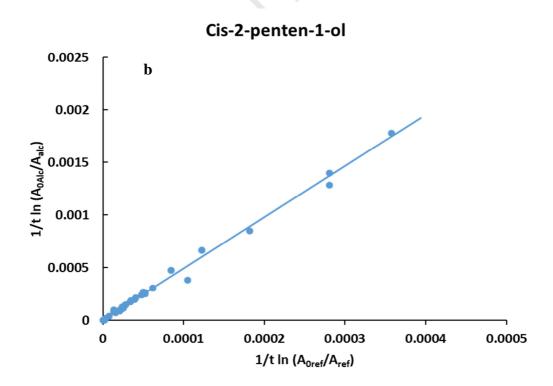
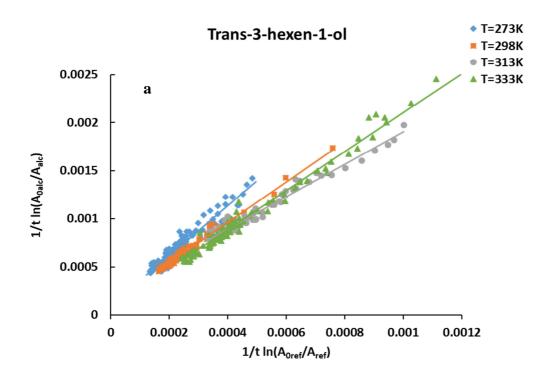


Fig. 2: Plot of $1/t \ln (A_{0alc} / A_{alc})$ vs $1/t \ln (A_{0ref} / A_{ref})$ for the ozonolysis of c-2P1OL at 273, 298, 313 and 333K obtained by FTIR (a) and at T = 298K by SPME -GC / MS (reference: 1-penten-3-ol) (b).



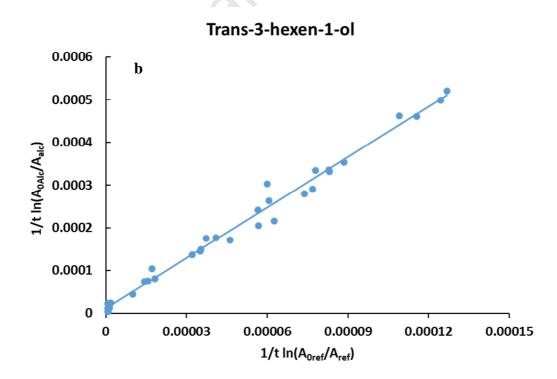


Fig. 3: Plot of $1/t \ln (A_{0alc} / A_{alc})$ vs $1/t \ln (A_{0ref} / A_{ref})$ for the ozonolysis of t-3H1OL at 273, 298, 313 and 333K obtained by FTIR (a) and at T = 298K by SPME -GC / MS (reference: 1-penten-3-ol) (b).

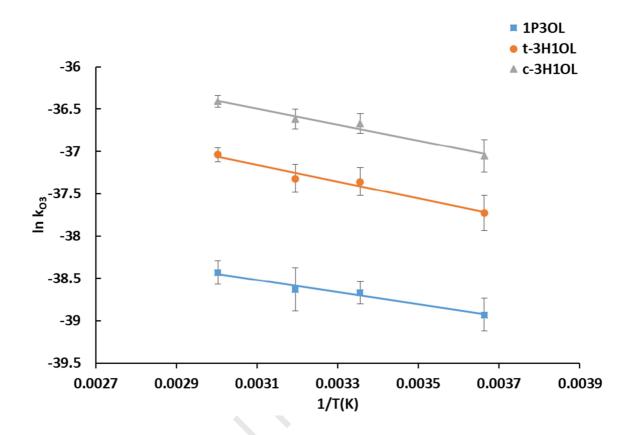


Fig. 4: Plot of $\ln k_{O3}$ vs 1/T for 1P3OL, c-2P1OL and t-3H1OL.

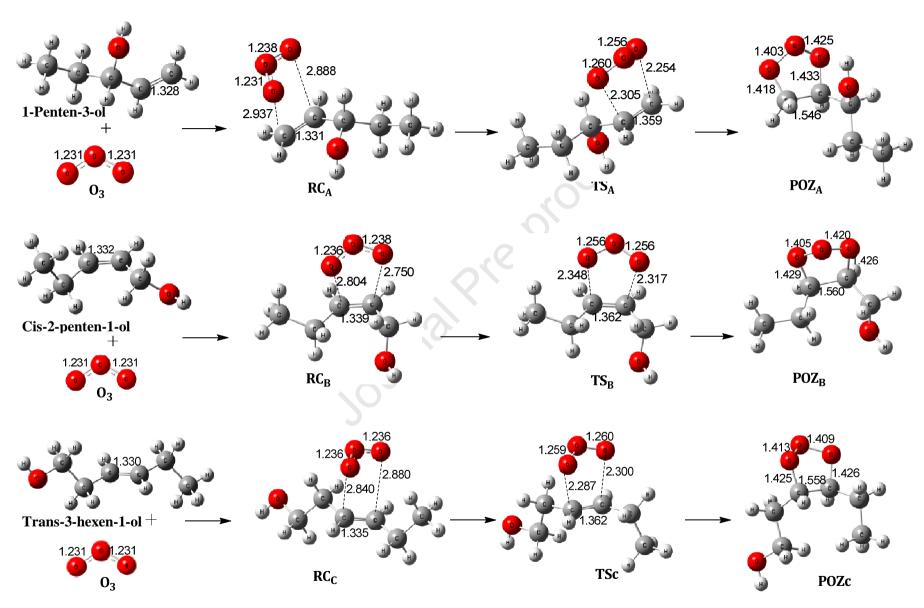


Fig. 5. Optimized geometries of reactants, intermediates, TS_s and primary ozonides formed in the reaction of O_3 with A (1-penten-3-ol), B (cis-2-penten-1-ol) and C (trans-3-hexen-1-ol). All are optimized at M06-2x/6-311++G(d,p) level.

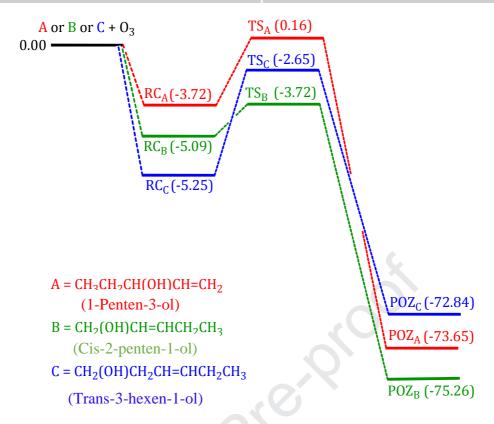


Fig. 6. Energy profile of the reactions of O_3 with the reactants A (red), B (green) and C (blue). Energies are given in kcal/mol.

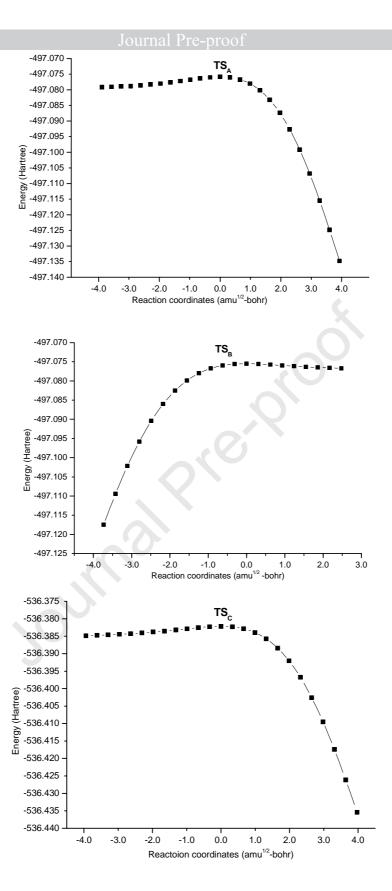


Fig. 7. Intrinsic reaction coordinate (IRC) plots for the TSs of reactions of ozone with A (1-propene-3-01), B (cis-2-penten-1-ol) and C (trans-3-hexen-1ol).

- Room temperature ozonolysis rate constants of 1-Penten-3-ol, Cis-2-penten-1-ol and Trans-3-hexen-1-ol are 1.68, 10.50 and 6.24x 10⁻¹⁷ cm³ molecule⁻¹ s⁻¹, respectively.
- The ozonolysis of the studied unsaturated alcohols shows a low positive temperature dependence.
- Calculations have highlighted the formation of a pre-reaction complex that leads to an activated complex.
- Atmospheric lifetimes of the studied compounds toward ozone are of few hours.

Declaration of interests
oxtimes The authors declare that they have no known competing financial interests or personal relationships that could have appeared to influence the work reported in this paper.
☐The authors declare the following financial interests/personal relationships which may be considered as potential competing interests: