

Farming system and landscape characteristics differentially affect two dominant taxa of predatory arthropods

E.A. Djoudi, A. Marie, A. Mangenot, Camille Puech, Stéphanie Aviron, Manuel Plantegenest, J. Pétillon

▶ To cite this version:

E.A. Djoudi, A. Marie, A. Mangenot, Camille Puech, Stéphanie Aviron, et al.. Farming system and landscape characteristics differentially affect two dominant taxa of predatory arthropods. Agriculture, Ecosystems & Environment, 2018, 259, pp.98-110. 10.1016/j.agee.2018.02.031. hal-01783652

HAL Id: hal-01783652 https://univ-rennes.hal.science/hal-01783652

Submitted on 10 Sep 2018

HAL is a multi-disciplinary open access archive for the deposit and dissemination of scientific research documents, whether they are published or not. The documents may come from teaching and research institutions in France or abroad, or from public or private research centers.

L'archive ouverte pluridisciplinaire **HAL**, est destinée au dépôt et à la diffusion de documents scientifiques de niveau recherche, publiés ou non, émanant des établissements d'enseignement et de recherche français ou étrangers, des laboratoires publics ou privés.

Farming system and landscape characteristics differentially affect two 1

dominant taxa of predatory arthropods 2

3 El Aziz Djoudi^{1, 2}, Alexia Marie², Angélique Mangenot¹, Camille Puech^{2, 3}, Stéphanie 4 Aviron³, Manuel Plantegenest², and Julien Pétillon¹ 5 ¹EA 7462 Géoarchitecture : Territoires, Urbanisation, Biodiversité, Environnement, 6 7 Université de Rennes1, Université Bretagne-Loire, Rennes, France ² IGEPP, Agrocampus Ouest, INRA, Université de Rennes 1, Université Bretagne-Loire, 8 35000 Rennes, France 9 ³ UR 980 SAD-paysage, INRA, Rennes, France 10 11 Corresponding author: El Aziz Djoudi; E-mail address: djoudizz@gmail.com 12 13

14

Abstract

16

17

18

19

20

21

22

23

24

25

26

27

28

29

30

31

32

Despite the role generalist predators may play in biological regulation, the influence of landscape composition in shaping their assemblages remains little studied, especially when landscape interacts with local factors. In this study, we investigated the effects of farming systems along gradients in landscape elements on the structure and composition of carabid and spider assemblages. Twenty pairs of organic vs. conventional spatially-matched fields were sampled in 2013 along increasing percentage covers of organic farming and semi-natural habitats in the landscape. A total of 24241 spiders and 27767 carabids belonging to 120 and 75 species respectively were collected by pitfall traps. Farming systems locally had a strong influence on the community structure (activity-density and species richness) and composition for both spiders and carabids. Structure of spider assemblages was mostly affected by local and landscape factors, whereas that of carabids was more driven by landscape variables and the interaction of the two levels. Spider and carabid community compositions were mostly determined by field farming systems and wood percentage around the field. Our study underlines the importance of landscape context in shaping assemblages of predatory arthropods, and suggests that mechanisms behind the distribution of individual species strongly differ between spiders and carabids.

33

Key-words: Organic farming, semi-natural habitats, spiders, carabids, Western France.

35

34

36

1. Introduction

38

39

40

41

42

43

44

45

46

47

48

49

50

51

52

53

54

55

56

57

58

59

60

61

62

During the second half of the 20th century, agriculture experienced widespread industrialization worldwide, resulting in a strong increase in crop yield and in an intensification of farming practices (Stoate et al., 2001). Semi-natural habitats (SNH), such as woodlots, hedgerows covered by perennial vegetation had especially suffered from the mechanization and fields' expansion (Tscharntke et al., 2005). Agricultural practices such as the use of chemical fertilizers and pesticides had devastating effects, both direct and indirect, on not-target animal and plant species (Stoate et al., 2001). Indeed the intensification of farming practices and landscapes simplification have been identified as the main drivers of biodiversity loss in arable lands (Schmidt and Tscharntke, 2005), with strong consequences for agroecosystem functioning (Tscharntke et al., 2005). Biodiversity provides many ecosystem services crucial for agroecosystem functioning (Tscharntke et al., 2012a), biological regulation of pests by predatory arthropods being one of the most important (Benton et al., 2003; Tscharntke et al., 2005). At the field or farm scale, it has been shown that organic farming positively affects the abundance and species richness of predatory arthropods, but this depends on the studied taxa (Bengtsson et al., 2005; Gabriel et al., 2010). Recent studies have also shown a positive effect of the proportion of organic farming in the landscape for beneficial arthropods (Rundlöf et al., 2008; Gabriel et al., 2010). The landscape heterogeneity, related to the composition and spatial configuration of SNH around the cropland, further influences both the structure (abundance and species richness) and species composition of beneficial arthropods' communities (Batáry et al., 2011). The effect of field farming system might also strongly vary depending on the heterogeneity of surrounding landscapes. Indeed, according to "the intermediate landscape-complexity hypothesis" (Tscharntke et al., 2012b), fields in moderately complex landscapes often host higher species diversity compared to homogeneous landscapes where croplands dominate

(Rundlöf and Smith, 2006),. However, SNH may also constitute barriers to long-distance dispersal for arthropods (Larrivée and Buddle, 2009; Gauffre et al., 2015). Overall, the effects of interactions between field farming system at local and landscape scales and landscape heterogeneity on beneficial arthropods' communities remain little studied (but see Rundlöf and Smith, 2006; Flohre et al., 2011; Winqvist et al., 2011).

The effects of predator diversity on pest regulation are usually enhanced when they act at different spatiotemporal scales (Schmidt et al., 2003; Straub et al., 2008). The effectiveness of biological control is strongly influenced by the structure and composition of predator communities (Riechert and Lawrence, 1997; Menalled et al., 1999; Griffin et al., 2013;Rusch et al., 2015). In addition, investigating both community structure and species composition allows to better understand agroecosystem functioning (Bommarco et al., 2013), which argues to use these parameters as key response variables.

This study investigated the relative effects of farming systems and other environmental characteristics perceived to operate at the local (field) and landscape scales on ground-dwelling arthropod predators in agroecosystems. Indeed, these generalist and polyphagous predators strongly contribute to biological regulation (Thies et al., 2011; Cardinale et al., 2012). Among them, spiders and carabid beetles received special attention because i) they are abundant arthropods largely contributing to the local diversity of agroecosystems and ii) they have recognized bio-indicator values in the way they quickly react to changes in habitat structure (for spiders see Bell et al., 2001; for carabid beetles see Luff et al., 1998). We were more specifically interested in assessing the influence of field farming systems at both local and landscape scales (Organic Farming vs. Conventional Farming further abbreviated as OF and CF respectively), habitat and landscape characteristics and their interactions on the structure and species composition of spider and carabid assemblages. We tested the following hypotheses:

i) Field farming systems (OF vs. CF) locally drive the structure and composition of arthropod communities. We expect that both abundance and species richness of arthropods are significantly higher in OF fields (Bengtsson et al., 2005), mainly because of less disturbing agricultural practices (e.g. compared to the use of pesticides and chemical inputs in CF). We also expect clear differences in species composition between farming systems for both spiders and carabids. Large species and higher diversity of diets are expected in OF fields and more open habitat and carnivorous species are expected in CF, because of differences in local habitat conditions like vegetation structure and density (including weeds) (Tuck et al., 2014; Henckel et al., 2015) and prey availability (Roubinet et al., 2017).

- ii) At the landscape scale, elements surrounding fields modulate the structure and composition of predator communities for both spiders and carabids. We expect a positive effect of the proportion of SNH and organic farming in the landscape on arthropod abundance and species richness (Tscharntke et al., 2012b). We also expect species composition to be influenced by the proportion of SNH only because they provide refuges, habitat for overwintering and alternative food resources (Holland et al., 2009).
- iii) There are interacting effects of local, field farming system and landscape elements on the structure and composition of predator communities. We expect the effects of SNH to depend on farming system (Tscharntke et al., 2012b), because a high proportion of SNH can buffer the impact of farming practices (e.g. pesticides in CF) acting as source habitats from which individuals disperse in arable fields (Chaplin-Kramer et al., 2011).

2. Material and methods

2.1. Study site

The study site was located in Brittany, Western France (48° 06' 53" N, 1° 40' 46" O). It is characterized by a dense hedgerow network and dominated by mixed crop-livestock farming systems. The landscape is dominated by meadow (~ 40%) followed by corn (30%) and wheat (20%).

Forty fields (twenty pairs of organic and conventional fields) cultivated with winter wheat (*Triticum aestivum*) were selected in an area of about 200,000 ha along two landscape gradients: the first was made up by the proportion of OF around the sampled fields (radius of 500m; ranging from 3.5 to 30 %) and the second by the proportion of SNH around the sampled fields (from 6.5 to 65.5 %). A Moran's I test showed that the sites and gradients in landscape elements were not spatially auto-correlated (see Puech et al. (2015) for details in sites selection).

2.2. Characterization of local and landscape variables

In each field, vegetation height, wheat density, and percentage of wheat and weeds cover (using the Braun-Blanquet index) were measured in four quadrats (1m²) at a 3 m distance from pitfall traps in June 2013. Landscape metrics were computed to characterize the composition and spatial organization of land covers in the surrounding of each focal field. The landscape was characterized in a radius of 500m around each field (Table 1). This distance was chosen because it is relevant to describe landscape for both spiders (Schmidt and Tscharntke, 2005) and carabids (Batáry et al., 2007). In total sixteen variables were calculated, five local variables (field scale) and eleven landscape variables (see Table 1).

2.3. Arthropod sampling

Arthropods were continuously sampled using pitfall traps from May to July 2013. Traps were filled with preservative solution (50 % mono-propylene glycol, 50 % water). In each field, two sampling stations with two pitfall traps each were set up 10 m apart and placed 10 m away from field edges to avoid potential edge effects. Traps were left open continuously and collected every two weeks, for a total of six sampling periods. Catches by pitfall traps are dependent on the activity (mobility) and local density of arthropods, and lead to the calculation of 'activity-density'.

2.4. Statistical analyses

2.4.1. Variable selection

To avoid multicollinearity between variables, a procedure of variable selection was first applied. A method of 'Clustering of variables' that arranges variables into groups of variables strongly related to each other was performed. This method allows handling both quantitative and qualitative variables at the same time. A bootstrap approach was then used to assess the stability of the variable partition and to determine the best number of clusters (R package 'ClustOfVar' v.0.8: Chavent, 2013). At the end of this selection seven variables (Fig. A.1) were selected for subsequent analyses (see below).

2.4.2. Influence of field farming system and landscape context on community structure

To investigate the relationships between the selected predictor variables (local and landscape variables) and activity-density and species richness of spiders and carabids, General Linear Mixed-effect Models (GLMM) (Zuur et al., 2009), model averaging (Burnham and Anderson, 2002) and multi-model inference (Grueber et al., 2011) were used. In each model, a nested spatial random effect was added to account for the spatial dependence between observations: site (landscape around each pair of organic/conventional fields) and field within sites. A

temporal random effect, date sampling, was also added to account for a temporal change in assemblages. Full models for spider and carabid activity-density and species richness included the following predictor variables: farming system as fixed effect, height of vegetation, length of hedgerows, proportion of organic farming, wood, meadow and grass strips, as well as the interactions between farming system and all landscape variables.

Full models were first fitted using the 'glmer' function in the R package 'lme4' (v.1.1-12; Bates et al., 2015). To assess the appropriate distribution, statistics on residuals were first calculated with Poisson distribution. When over-dispersion was observed (assessed by comparing the sum of squared Pearson residuals to the residual degrees of freedom), a negative binomial distribution was used. Each model was fitted using the appropriate distribution type and link function. Poisson distribution was selected for spider and carabid species richness. Negative binomial distribution was selected for spider and carabid activity-density.

Model selection procedure started with the standardization of all predictor variables (Grueber et al., 2011) using the 'standardize' function of the R package 'arm' (v. 19-3; Gelman and Su, 2015). The 'dredge' function of the R package 'MuMin' (v. 1.16.4; Barton, 2016) was then used to fit all possible combinations of models, and their associated Akaike's Information Criteria corrected for small sample sizes were calculated (AICc. A list of the best fitted models with Δ AICc < 2 was generated with the 'get.models' function of the R package 'MuMin' and was used for model averaging with the 'model.avg' function in the 'MuMIn' package. The final averaged models provided model-averaged coefficients for each retained predictor variable and variable importance (i.e., the sum of the model weights within the set of models that included this variable). Finally, 95% confidence intervals (CI) were calculated for the model-averaged parameter estimates with the 'confint' function in the 'MuMIn' package.

2.4.3. Influence of local and landscape variables on community composition

179

Because of differences in scales (units) the range of values exhibited by predictor variables 180 was high. Predictor variables were then mean-centered and standardized. To avoid the effect 181 of rare species in analyses of community composition, spider and carabid species with less 182 than 5 individuals in the total catches were omitted. 183 To assess possible relationships between local and landscape variables and arthropod 184 assemblage composition, constrained analyses were used. Following Borcard et al. (2011), 185 species activity-densities were transformed to a Hellinger distance matrix prior to analyses. 186 The Hellinger distance offers a better compromise between linearity and resolution than the 187 chi-square metric and the chi-square distance (Legendre and Legendre, 1998). 188 The choice between redundancy analysis (RDA) and constrained correspondence analysis 189 (CCA) was made according to the first axis length of a detrended correspondence analysis 190 (DCA), (lengths of gradient for the first axis <3.0 and >4 for RDA and CCA respectively: 191 (Ter Braak and Šmilauer, 2002). In analyses, the distance matrix was the response variable 192 and the environmental (landscape and local) variables were the predictors. A stepwise forward 193 selection was used to select variables which best explained variation in the response data. 194 Monte Carlo tests with 999 permutations were carried out to assess the significance of the 195 selected environmental factors and constrained analyses axes, using the R package vegan (V 196 2.4-2; Oksanen et al., 2017). 197 To better observe the patterns of community composition between OF and CF, a non-metric 198 199 multidimensional scaling (NMDS) ordination was performed using the Bray-Curtis similarity index. A two-dimensional solution was selected because it consistently maintained a low 200 stress (<0.2) across multiple runs (Faith et al., 1987). Analyses of similarity (ANOSIM) and 201 202 Permutational Multivariate Analysis of Variance (PERMANOVA) using Bray-Curtis distance

- 203 matrices were used to test differences in species composition between assemblages in OF and
- 204 CF for both spiders and carabids, using the R package 'vegan' (V 2.4-2; Oksanen et al.,
- 205 2017).
- All analyses were conducted using R software (R Core Team 2017).

3. Results

- 208 A total of 24241 spiders (OF: 14217, CF: 10024) and 27767 carabids (OF: 18355, CF=9412)
- 209 belonging to 120 (OF: 104, CF: 95) and 75 (OF: 69, CF: 57) species respectively (Tables A.1
- and A.2) were collected.

3.1. Influence of field farming system and landscape context on community structure

- 212 Field farming system had strong effects on activity-density and species richness of spiders
- 213 which were significantly higher in OF fields than in CF fields (Fig. 1). Both activity-density
- and species richness of spiders were influenced by vegetation height (-0.22 \pm 0.16 and -0.08 \pm
- 215 0.07, respectively; Table 2). Spider activity-density was significantly influenced by the
- interaction between field farming system and the proportion of wood (500 m) (Table 2), the
- effect being positive in OF fields and negative in CF fields (Fig. 2a). It also decreased with
- the proportion of meadow in the landscape (-025 ± 0.17 ; Table 2, Fig. A.2). It was marginally
- 219 influenced by the interaction between the percentage of grass strips (500 m) and field farming
- system (average estimate \pm CI: 0.37 \pm 0.33; Table 2), the effect being positive in CF fields
- and non-significant in OF fields (Fig. 2b).
- As for spiders, field farming system had a strong effect on carabid activity-density and species
- richness (0.56 ± 0.31) and 0.12 ± 0.09 , respectively; Table 2), that were significantly higher in
- OF fields (Fig. 3). Carabid activity-density and species richness were positively influenced by
- 225 the proportion of grass strips in the landscape (0.42 \pm 0.37 and 0.15 \pm 0.09, respectively;

Table 2; Fig. A.2). On the contrary, the proportion of meadow and wood in interaction with field farming system had negative effects on carabid species richness (-0.09 ± 0.09 and -0.21 ± 0.1 , respectively; Table 2, Fig. A.2). The proportion of meadow had a negative impact on carabid species richness in OF fields and no effect in CF fields (Table 2, Fig. 4a), whereas woods had a negative effect (Table 2) in both OF and CF fields (Fig. 4b). In contrast, the proportion of grass strips in the landscape interacted with farming system (Table 2), and had a positive and significant effect on carabid species richness only in CF field (Fig. 4c). Regarding farming systems at the landscape scale, the results showed that the proportion of OF in the landscape had a positive effect on carabid species richness (Table 2; Fig. 5).

3.2. Influence of local and landscape variables on community composition

The first two axes of the RDA performed on spider assemblages were significant (p=0.001 and p=0.007, respectively) and explained 30.2 % of the total variance. The main variables explaining spider species composition were field farming system and the proportion of wood in the landscape (F=5.03, p=0.001 and F=3.3, p=0.006, respectively) (Fig. 6). The first axis of the RDA tended to oppose spider assemblages observed in organic fields to spider assemblages observed in conventional fields. Fields under OF were characterized by high abundances of species belonging to the lycosid family (*Pardosa proxima, Pardosa palustris*) whereas fields under CF were characterized by high abundances of species belonging to the linyphiid family (*Oedotorax apicatus, Erigone atra* and *Tenuiphantes tenuis*). The second axis segregated spider assemblages observed in fields situated in landscapes dominated by high proportions of woody SNH in the negative part of the axis (with high abundances of the lycosids *Pardosa prativaga* and *Pardosa saltans* and of the linyphiid *Diplosyla concolor*).

The first three axes of the RDA performed on carabid assemblages were significant (p=0.001, p=0.004 and p=0.039, respectively) and explained 29.83 % of the total variance. As for spiders, the main variables explaining carabid species composition were field farming system

and the proportion of wood in the surrounding landscape (F=4.91, p=0.005 and F=2.56, p=0.01, respectively) (Fig. 7). The first axis tended to contrast carabid assemblages according to the field farming system. The species *Brachinus sclopeta* and *Poecilus cupreus* were especially abundant in OF fields whereas *Pterosticus melanarius* and *Trechus gr. quadristriatus* were especially abundant in fields under CF. On the second axis, landscapes dominated by high proportions of woody SNH in the negative part were associated with high abundances of *Nebria salina*, *Carabus nemoralis* and *Carabus granulatus*.

Both in carabids and spiders, the non-metric multidimensional scaling (NMDS) ordination tended to cluster species assemblages observed in fields according to the farming system applied (OF vs. CF) (Figs. A.3 and A.4; ANOSIM tests: spiders: R²=0.11, p=0.001 carabids: R²=0.12, p=0.001). Results obtained using NMDS analysis were consistent with those obtained using RDA. NMDS also showed more heterogeneity of both spider and carabid assemblages in OF compared to CF.

4. Discussion

In this study we investigated the relative influence of (i) the farming system applied at local and landscape scales, (ii) the landscape characteristics and (iii) their interaction on spider and carabid assemblages. Confirming our first and our second hypotheses, we found consistent evidence that community structure and composition of both taxa are strongly affected by field farming system, with positive effect of OF for both spiders and carabids. Surrounding landscape characteristics and their interaction with field farming systems were also strong drivers of community structure, which validates our last hypothesis. In this study we highlighted the impact of the interaction between local and landscape variables is shown on community structure for both spiders and carabids, in agreement with very few studies on other taxa (Diekötter et al., 2010; Feber et al., 2015; Flohre et al., 2011; Hawro et al., 2015).

Our results also show that spider and carabid assemblages respond differently to changes in their environment (see also Lafage and Pétillon, 2016), both locally and at landscape scale.

4.1 Community structure

4.1.1 Effect of field farming system and local environmental conditions on community

structure

275

276

277

278

279

280

281

282

283

284

285

286

287

288

289

290

291

292

293

294

295

296

297

298

Our results showed a highly significant and positive effect of organic farming at field scale on both the activity-density and the species richness of spiders and carabids. Our results confirm several previous studies (Bengtsson et al., 2005; Hole et al., 2005; Schmidt et al., 2005; Gabriel and Tscharntke, 2007; Rundlöf et al., 2008; Puech et al., 2014; Rusch et al., 2014). This important effect of field farming system can be mainly explained by two factors. The first factor is related to the practices associated with the two farming systems. Chemicals (e.g. pesticides, synthetic fertilizers) applied in CF fields are indeed recognized for their harmful effects on biodiversity (Köhler and Triebskorn, 2013). Other practices such as organic fertilization, mainly in OF fields, are known to be favorable to arthropod communities (Garratt et al., 2011) by improving soil quality and the availability of potential prey (Schmidt et al., 2005). Secondly, habitat quality differs between the two farming systems. Indeed, the cropping practices applied in OF fields, and especially the lack of herbicides, result in denser vegetation and higher weed diversity (Tuck et al., 2014; Henckel et al., 2015). This is likely to provide particular microclimatic conditions (e.g. temperature, moisture) and a higher spatial stratification, resulting in an increase in abundance and diversity of food resources in OF fields. This can in turn promote the abundance and diversity of spiders and carabid beetles (Lövei and Sunderland, 1996; Langellotto and Denno, 2004).

In our study, the average vegetation height in wheat fields negatively influenced the richness

and abundance of spider communities. Our results, on one hand, are in contradiction with

those of previous studies that have shown that the height of vegetation increases the structural heterogeneity of the habitat, thus offering a greater diversity of niches (Greenstone, 1984; Uetz, 1991; Langellotto and Denno, 2004; Prieto-Benítez and Méndez, 2011). On the other hand, our results are in accordance with the results of few studies (Štokmane and Spungis, 2014, 2016), which can be explained by two main factors. The first one is related to changes in the microclimatic (e.g. temperature, moisture) and structural conditions of habitats modified by vegetation height (Langellotto and Denno, 2004). These changes in habitat directly impact the mobility of individuals, and therefore their catchability, which results in an effect of the sampling method (already mentioned by e.g. Topping and Sunderland, 1992). The second explanation is related to the "nature" of the habitat (i.e. simply structured). Wheat field indeed forms a very homogeneous habitat, in all CF and in some OF fields, with the total or partial absence of other plant species and a reduced spatial heterogeneity. As a result, CF creates a more open habitat with reduced ecological niches, which negatively impacts the structure of spider communities. Overall, most studies were conducted on vegetation-dwelling spiders, which make them hardly comparable to our results on ground-dwelling spiders. It is thus hard to know whether the negative effect of vegetation height on spider abundance and species richness is due to the sampling method or to spatial heterogeneity, but the fact that spiders were caught in higher numbers in OF fields despite they have higher vegetation plaids in favor of the second hypothesis.

4.1.2 Effects of landscape characteristics on community structure

299

300

301

302

303

304

305

306

307

308

309

310

311

312

313

314

315

316

317

318

319

320

321

322

323

The proportion of grass strips in the landscape had a positive effect on carabid activity-density irrespective of field farming system and on carabid species richness in CF fields only. Grass strips are known to play an important role in the functioning of agroecosystems (Marshall and Moonen, 2002). They can represent an alternative habitat for carabids that use them for food, shelter and refuges, but also for overwintering (Holland et al., 2009). Grass strips may also

favor the dispersal of arthropods in the landscape matrix (Holzschuh et al., 2009). The influence of grass strips in the landscape on carabid species richness was significantly lower in OF fields than in CF fields. This may result from OF fields being more similar to grass strips in their plant structure and diversity than CF fields.

324

325

326

327

328

329

330

331

332

333

334

335

336

337

338

339

340

341

342

343

344

345

346

347

The proportion of meadow in the landscape had a negative effect on spider activity-density in OF and CF fields. It also interacted with farming system, with a negative effect on carabid species richness in OF fields only. This is partly in contradiction with some previous studies (see Purtauf et al., 2005 for carabids). On the other hand, Caro et al. (2016) suggested that meadows may be poor habitats for carabids. Other studies also reported a negative effect of the percentage of meadow in the landscape on the structure of spider assemblages, as summarized in the review of Prieto-Benítez and Méndez (2011). Meadow exploitation in the last decades, has been found to have drastic effects on both spiders and carabids (see Bell et al., 2001 and Morris, 2000 respectively). Mowing of meadows, especially, leads to a strong destruction of the habitat, which negatively affects arthropod communities (Dennis et al., 2015). Intensive grazing is also generally harmful to biodiversity (Benton et al., 2003; Donald et al., 2006). In our study area, meadows are intensively managed through grazing by cattle and mowing, which may explain the negative impact of percentage of meadow on both spider activity-density and on carabid species richness. The influence of the proportion of meadow in the landscape on carabid species richness differed according to the field farming system, and was significant only in OF fields. Carabid assemblages are modulated by the structure and diversity of vegetation (Lövei and Sunderland, 1996; Rainio and Niemelä, 2003). Carabid assemblages in meadows are then assumed to be more similar to those of CF fields, with both environments disturbed by local practices (e.g. synthetic fertilization, mowing, pesticides), explaining the lack of effect of meadows in CF. Conversely, carabid assemblages in OF fields differed from those in meadows mainly because of the relative stability of OF fields and their higher floristic diversity.

The proportion of OF in the landscape positively impacted carabid species richness irrespective of the field farming system. Our results are consistent with the few studies that addressed this issue (Rundlöf et al., 2008; Gabriel et al., 2010), which found an overall positive effect of the proportion of OF at landscape scale on the diversity of several taxa (e.g. butterflies, birds, plants). Gabriel et al. (2010) found positive effects of OF at the landscape scale, but not for all the studied taxa, whereas Gosme et al. (2012) found a negative effect of the proportion of OF at the landscape scale on crop pests (aphids) and diseases (leaf blotch). Our result suggest that OF fields could act as sources and favor carabid species richness by spreading individuals into the landscape matrix (Meyer et al., 2009).

The influence of the proportion of wood in the landscape on spider activity-density and carabid species richness depended on the field farming system. For spiders, this resulted in an increasing activity-density with the proportion of wood in the surrounding landscape in OF fields, and in a decreasing activity-density with the proportion of wood in the surrounding landscape in CF fields. OF fields can be considered an attractive environment for spiders (e.g. more food resources and habitat quality). Woods can provide alternative food resources, and shelters for species escaping disturbances from crops, (Tscharntke et al., 2005; Bianchi et al., 2006). They constitute sources from which individuals can disperse in the landscape matrix (Chaplin-Kramer et al., 2011). Carabid species richness decreased with the proportion of wood in the surrounding landscape. This can be explained by the fact that dominant species in both farming systems have low dispersal capacities and are mainly species of cultivated and / or open areas. As a result, this negative effect suggests that woods might act as barriers to carabid dispersal (see Lafage et al., 2015b). The fact that CF fields host more small-sized and

mobile species could explain the reason why the negative effect of woods is stronger under CF fields.

4.2. Community composition

372

373

374

375

376

377

378

379

380

381

382

383

384

385

386

387

388

389

390

391

392

393

394

395

4.2.1 Farming system and community composition Although spiders and carabids have different community drivers, we found a major difference in species composition according to the farming systems probably resulting from differences in habitat structure and quality between the two farming systems. CF fields provide a more homogeneous and simplified habitat structure, regularly disturbed by practices harmful for arthropods (e.g. pesticides, synthetic fertilizers: Köhler and Triebskorn, 2013). Assemblages are consequently primarily determined by species' ability to resist disturbances (Hendrickx et al., 2007) and prey availability (Roubinet et al., 2017). This results in spider assemblages dominated by small and highly dispersive species (mainly Linyphiidae) in CF fields (Downie et al., 1999; Cole et al., 2005; Feber et al., 2015). For carabids, assemblages were dominated in CF fields by predatory species, as a consequence of little diversity of food resources and therefore greater direct and / or indirect competition (Niemelä 1993), and mostly nocturnal species, a strategy to escape from (other) predators in these open environments (Erikstad et al., 1989). In contrast, OF fields provide more favorable environments with no synthetic inputs, higher spatial heterogeneity and stratification, thicker litter layer, and a greater diversity of cultivated plants and weeds (Tuck et al., 2014; Henckel et al., 2015). These conditions increase ecological niches diversity and result in higher food resources and lowered competition, which could explain spider assemblages dominated by larger species of lycosids, species known to hunt on the ground and finding refuges in the litter (Harvey et al., 2002). Habitat in

OF fields may provide protection against other predators (Uetz 1991; Castro and Wise, 2009).

Carabid assemblages were characterized by medium to large species, feeding on a larger diversity of diets and including both diurnal and nocturnal species, mainly due to an enhanced diversity of cultivated vegetation and weeds. It must finally be stressed that a large part of the variance in species assemblages remains unexplained for both spiders and carabids, suggesting that variables other than those mentioned above (either not measured or not retained for the statistical analysis) play an important role in shaping arthropod communities.

4.2.2 Landscape variables and community composition

Spider and carabid community compositions were also modulated by the surrounding landscape characteristics. The second RDA axes indeed opposed communities of landscapes dominated by cropped elements to communities of landscapes dominated by uncultivated, woody elements. Our results are in agreement with previous studies that showed the importance of landscape in modulating arthropod community composition (e.g. Öberg et al., 2007; Batáry et al., 2008; Schmidt et al., 2008). In landscapes where the cultivated area is dominant, small and medium sized species, with high dispersal abilities, were found (for spiders, see Blandenier, 2009; Simonneau et al., 2016; for carabids, see Luff, 1988; Desender et al., 2008).

In landscapes dominated by woods, we found medium and large sized species, mostly forest-specialist species. Woody areas can actually constitute sources from which individuals will disperse in the landscape (Chaplin-Kramer et al., 2011). This is reflected for spiders by the abundance of the following species: the lycosids *Pardosa prativaga* and *Pardosa saltans*, and the linyphiid *Diplosyla concolor*. All are forest species, except for *P. prativaga* usually found in permanent meadows (Harvey et al., 2002), but known to be very mobile. For carabids, characteristic species were *Carabus nemoralis*, *Carabus granulatus* and *Nebria salina*, all medium to large species, occurring in forests and having low dispersal capacities (Desender et al., 2008; Luff, 1998).

5. Conclusion

Understanding the interactions between cultivated and uncultivated environments at local and landscape scales can help the design of new agricultural systems (Marshall and Moonen, 2002). Our study highlights the importance of distinguishing the various types of semi-natural elements and not considering them as a homogeneous entity, because their effects vary depending on the studied taxa and on the nature of the semi-natural element. Different taxa respond to agricultural practices at different spatial scales and often at multiple spatial scales (Gabriel et al., 2010). This suggests that considering both local and a landscape condition in conservation strategy is required, and that no single indicator group is appropriate to represent biodiversity. Our study indeed shows that spiders and carabids differentially react to changes in local and landscape structure (see also Pétillon et al., 2008; Varet et al., 2013 in other habitat types), and can be considered as complementary ecological models in agroecosystems.

433	Acknowledgments
434	E.A.D. PH.D was granted by the "Région Bretagne" (Founding ARED 8960) and the French
435	Foundation Research on Biodiversity (funding the SOLUTION project). This study was
436	partially supported by the FP7-PEOPLE-2013-IRSES fund (project APHIWEB, grant no.
437	611810). We thank the farmers who allowed us access to their farms. Many thanks to Sylvain
438	Poggi and Maxime Hervé for some statistical advices. We thank two anonymous referees for
439	helpful comments, Cyril Courtial for some help in spider identification and Jean-Luc Roger in
440	carabid identification.
441	
442	
443	
444	
445	
446	
447	
448	
449	
450	
451	

References

- Barton, K., 2016. MuMIn: Multi-Model Inference. R package version 1.16.4.
- Batáry, P., Báldi, A., Kleijn, D., Tscharntke, T., 2011. Landscape-moderated biodiversity
- effects of agri-environmental management: a meta-analysis. Proc. R. Soc. B Biol. Sci.
- 456 278, 1894 LP-1902.
- Batáry, P., Báldi, A., Samu, F., Szuts, T., Erdos, S., 2008. Are spiders reacting to local or
- landscape scale effects in Hungarian pastures? Biol. Conserv. 141, 2062–2070.
- 459 doi:10.1016/j.biocon.2008.06.002
- Batáry, P., Orci, K.M., Báldi, A., Kleijn, D., Kisbenedek, T., Erdos, S., 2007. Effects of local
- and landscape scale and cattle grazing intensity on Orthoptera assemblages of the
- Hungarian Great Plain. Basic Appl. Ecol. 8, 280–290. doi:10.1016/j.baae.2006.03.012
- Bates, D., Mächler, M., Bolker, B., Walker, S., 2015. Fitting Linear Mixed-Effects Models
- 464 Using **lme4**. J. Stat. Softw. 67. doi:10.18637/jss.v067.i01
- Bell, J., Wheater, C., Cullen, W., 2001. The implications of grassland and heathland
- management for the conservation of spider communities: a review. J. Zool. 255, 377–
- 467 387. doi:10.1017/s0952836901001479
- Bengtsson, J., Ahnström, J., Weibull, A.C., 2005. The effects of organic agriculture on
- biodiversity and abundance: A meta-analysis. J. Appl. Ecol. 42, 261–269.
- 470 doi:10.1111/j.1365-2664.2005.01005.x
- Benton, T.G., Vickery, J.A., Wilson, J.D., 2003. Farmland biodiversity: Is habitat
- heterogeneity the key? Trends Ecol. Evol. 18, 182–188. doi:10.1016/S0169-
- 473 5347(03)00011-9

- Bianchi, F.J.J., Booij, C.J., Tscharntke, T., 2006. Sustainable pest regulation in agricultural
- landscapes: a review on landscape composition, biodiversity and natural pest control.
- 476 Proc. R. Soc. B Biol. Sci. 273, 1715–1727. doi:10.1098/rspb.2006.3530
- Blandenier, G., 2009. Ballooning of spiders (Araneae) in Switzerland: General Results from
- an Eleven-Year Survey. Bull. Br. Arachnol. Soc. 14, 308–316.
- 479 doi:10.13156/arac.2009.14.7.308
- 480 Bommarco, R., Kleijn, D., Potts, S.G., 2013. Ecological intensification: Harnessing
- ecosystem services for food security. Trends Ecol. Evol. 28, 230–238.
- 482 doi:10.1016/j.tree.2012.10.012
- Borcard, D., Gillet, F., Legendre, Legendre, P., 2011. Numerical Ecology with R, Springer.
- 484 doi:10.1017/CBO9781107415324.004
- Burnham, K.P., Anderson, D.R., 2002. Model Selection and Multimodel Inference: A
- 486 Practical Information-Theoretic Approach (2nd ed), Ecological Modelling.
- 487 doi:10.1016/j.ecolmodel.2003.11.004
- 488 Cardinale, B.J., Duffy, J.E., Gonzalez, A., Hooper, D.U., Perrings, C., Venail, P., Narwani,
- A., Mace, G.M., Tilman, D., A.Wardle, D., Kinzig, A.P., Daily, G.C., Loreau, M., Grace,
- J.B., Larigauderie, A., Srivastava, D.S., Naeem, S., 2012. Biodiversity loss and its
- 491 impact on humanity. Nature 489, 326–326. doi:10.1038/nature11373
- 492 Caro, G., Marrec, R., Gauffre, B., Roncoroni, M., Augiron, S., Bretagnolle, V., 2016. Multi-
- scale effects of agri-environment schemes on carabid beetles in intensive farmland.
- 494 Agric. Ecosyst. Environ. 229, 48–56. doi:10.1016/j.agee.2016.05.009
- Castro, A., Wise, D.H., 2009. Influence of fine woody debris on spider diversity and
- community structure in forest leaf litter. Biodivers. Conserv. 18, 3705–3731.

500

Chaplin-Kramer, R., O'Rourke, M.E., Blitzer, E.J., Kremen, C., 2011. A meta-analysis of

crop pest and natural enemy response to landscape complexity. Ecol. Lett. 14, 922–932.

- doi:10.1111/j.1461-0248.2011.01642.x
- 501 Chavent, M., Kuentz, V., Liquet, B., Saracco, J., 2013. ClustOfVar: Clustering of variables. R
- package version 0.8. https://cran.r-project.org/package=ClustOfVar.
- Cole, L.J., McCracken, D.I., Downie, I.S., Dennis, P., Foster, G.N., Waterhouse, T., Murphy,
- K.J., Griffin, A.L., Kennedy, M.P., 2005. Comparing the effects of farming practices on
- ground beetle (Coleoptera: Carabidae) and spider (Araneae) assemblages of Scottish
- farmland. Biodivers. Conserv. 14, 441–460. doi:10.1007/s10531-004-6404-z
- 507 Colfer, R.G., Rosenheim, J.A., 2001. Predation on immature parasitoids and its impact on
- aphid suppression. Oecologia 126, 292–304. doi:10.1007/s004420000510
- Dennis, P., Skartveit, J., Kunaver, A., McCracken, D.I., 2015. The response of spider
- (Araneae) assemblages to structural heterogeneity and prey abundance in sub-montane
- vegetation modified by conservation grazing. Glob. Ecol. Conserv. 3, 715–728.
- 512 doi:10.1016/j.gecco.2015.03.007
- 513 Dennis, P., Young, M.R., Gordon, I.J., 1998. Distribution and abundance of small insects and
- arachnids in relation to structural heterogeneity of grazed, indigenous grasslands. Ecol.
- 515 Entomol. 23, 253–264.
- Desender, K., Dekoninck, W., Maes, D., Crevecoeur, L., Dufrêne, M., Jacobs, M.,
- Lambrechts, J., Pollet, M., Stassen, E., Thys, N., 2008. Een nieuwe verspreidingsatlas
- van de loopkevers en zandloopkevers (Carabidae) in België. Inst. voor Natuur- en
- Bosonderzoek 32.

- 520 Diekötter, T., Wamser, S., Wolters, V., Birkhofer, K., 2010. Landscape and management
- effects on structure and function of soil arthropod communities in winter wheat. Agric.
- 522 Ecosyst. Environ. 137, 108–112. doi:10.1016/j.agee.2010.01.008
- 523 Donald, P.F., Sanderson, F.J., Burfield, I.J., van Bommel, F.P.J., 2006. Further evidence of
- continent-wide impacts of agricultural intensification on European farmland birds, 1990-
- 525 2000. Agric. Ecosyst. Environ. 116, 189–196. doi:10.1016/j.agee.2006.02.007
- Downie, I.S., Wilson, W.L., Abernethy, V.J., McCracken, D.I., Foster, G.N., Ribera, I.,
- Murphy, K.J., Waterhouse, A., 1999. The Impact of Different Agricultural Land-uses on
- Epigeal Spider\r Diversity in Scotland. J. Insect Conserv. 3, 273–286.
- Faith, D.P., Minchin, P.R., Belbin, L., 1987. Compsitional dissimilarity as a robust measure
- of ecogical distance. Vegetatio 69, 57–68.
- Feber, R.E., Johnson, P.J., Bell, J.R., Chamberlain, D.E., Firbank, L.G., Fuller, R.J., Manley,
- W., Mathews, F., Norton, L.R., Townsend, M., Macdonald, D.W., 2015. Organic
- farming: Biodiversity impacts can depend on dispersal characteristics and landscape
- context. PLoS One 10, e0135921. doi:10.1371/journal.pone.0135921
- Flohre, A., Fischer, C., Aavik, T., Bengtsson, J., Berendse, F., Bommarco, R., Ceryngier, P.,
- Clement, L.W., Dennis, C., Eggers, S., Emmerson, M., Geiger, F., Guerrero, I., Hawro,
- V., Inchausti, P., Liira, J., Morales, M.B., O??ate, J.J., P??rt, T., Weisser, W.W.,
- Winqvist, C., Thies, C., Tscharntke, T., 2011. Agricultural intensification and
- biodiversity partitioning in European landscapes comparing plants, carabids, and birds.
- Ecol. Appl. 21, 1772–1781. doi:10.1890/10-0645.1
- Fuller, R.J., Norton, L.R., Feber, R.E., Johnson, P.J., Chamberlain, D.E., Joys, A.C.,
- Mathews, F., Stuart, R.C., Townsend, M.C., Manley, W.J., Wolfe, M.S., Macdonald,

- D.W., Firbank, L.G., 2005. Benefits of organic farming to biodiversity vary among taxa.
- Biol. Lett. 1, 431–434. doi:10.1098/rsbl.2005.0357
- Gabriel, D., Sait, S.M., Hodgson, J.A., Schmutz, U., Kunin, W.E., Benton, T.G., 2010. Scale
- matters: The impact of organic farming on biodiversity at different spatial scales. Ecol.
- 547 Lett. 13, 858–869. doi:10.1111/j.1461-0248.2010.01481.x
- Gabriel, D., Sait, S.M., Kunin, W.E., Benton, T.G., 2013. Food production vs. biodiversity:
- Comparing organic and conventional agriculture. J. Appl. Ecol. 50, 355–364.
- 550 doi:10.1111/1365-2664.12035
- Gabriel, D., Tscharntke, T., 2007. Insect pollinated plants benefit from organic farming.
- Agric. Ecosyst. Environ. 118, 43–48. doi:10.1016/j.agee.2006.04.005
- Garratt, M.P.D., Wright, D.J., Leather, S.R., 2011. The effects of farming system and
- fertilisers on pests and natural enemies: A synthesis of current research. Agric. Ecosyst.
- Environ. 141, 261–270. doi:10.1016/j.agee.2011.03.014
- Gauffre, B., Mallez, S., Chapuis, M.P., Leblois, R., Litrico, I., Delaunay, S., Badenhausser, I.,
- 557 2015. Spatial heterogeneity in landscape structure influences dispersal and genetic
- structure: Empirical evidence from a grasshopper in an agricultural landscape. Mol. Ecol.
- 559 24, 1713–1728. doi:10.1111/mec.13152
- 560 Gelman, A., Su, Y.-S., 2015. arm: Data Analysis Using Regression and
- Multilevel/Hierarchical Models. R package version 1.8-6. https://CRAN.R-
- project.org/package=arm.
- Gosme, M., de Villemandy, M., Bazot, M., Jeuffroy, M.H., 2012. Local and neighbourhood
- effects of organic and conventional wheat management on aphids, weeds, and foliar
- diseases. Agric. Ecosyst. Environ. 161, 121–129. doi:10.1016/j.agee.2012.07.009

- Greenstone, M.H., 1984. Determinants of web spider species diversity: Determinants
- vegetation structural diversity vs . prey availability. Oecologia 62, 299–304.
- Griffin, J.N., Byrnes, J.E.K., Cardinale, B.J., 2013. Effects of predator richness on prey
- suppression: A meta-analysis. Ecology 94, 2180–2187. doi:10.1890/13-0179.1
- 570 Griffin, M.L., Yeargan, K. V, 2002. Factors potentially affecting oviposition site selection by
- the lady beetle Coleomegilla maculata (Coleoptera : Coccinellidae). Environ. Entomol.
- 572 31, 112–119. doi:10.1603/0046-225x-31.1.112
- 573 Grueber, C.E., Nakagawa, S., Laws, R.J., Jamieson, I.G., 2011. Multimodel inference in
- ecology and evolution: Challenges and solutions. J. Evol. Biol. 24, 699–711.
- 575 doi:10.1111/j.1420-9101.2010.02210.x
- Hänggi, A., Stocklie, E., Nentwig, W., 1995. Habitats of Central European spiders.
- Characterisation of the habitats of the most abundant spider species of Central Europe
- and associated species. Centre suisse de cartographie de la faune (CSCF), Neuchâtel.
- Harvey, P., Nellist, D., Telfer, M., 2002. Provisional Atlas of British spiders (Arachnida,
- 580 Araneae), Volume 1 & 2. Biological Records Centre, Huntingdon.
- Hawro, V., Ceryngier, P., Tscharntke, T., Thies, C., Gagic, V., Bengtsson, J., Bommarco, R.,
- Winqvist, C., Weisser, W.W., Clement, L.W., Japoshvili, G., Ulrich, W., 2015.
- Landscape complexity is not a major trigger of species richness and food web structure
- of European cereal aphid parasitoids. BioControl 60, 451–461. doi:10.1007/s10526-015-
- 585 9660-9
- Henckel, L., Borger, L., Meiss, H., Gaba, S., Bretagnolle, V., 2015. Organic fields sustain
- weed metacommunity dynamics in farmland landscapes. Proc. R. Soc. B Biol. Sci. 282,
- 588 20150002–20150002. doi:10.1098/rspb.2015.0002

- Hendrickx, F., Maelfait, J.P., Van Wingerden, W., Schweiger, O., Speelmans, M., Aviron, S.,
- Augenstein, I., Billeter, R., Bailey, D., Bukacek, R., Burel, F., Diekötter, T., Dirksen, J.,
- Herzog, F., Liira, J., Roubalova, M., Vandomme, V., Bugter, R., 2007. How landscape
- structure, land-use intensity and habitat diversity affect components of total arthropod
- diversity in agricultural landscapes. J. Appl. Ecol. 44, 340–351. doi:10.1111/j.1365-
- 594 2664.2006.01270.x
- Hole, D.G., Perkins, A.J., Wilson, J.D., Alexander, I.H., Grice, P. V., Evans, A.D., 2005.
- Does organic farming benefit biodiversity? Biol. Conserv. 122, 113–130.
- 597 doi:10.1016/j.biocon.2004.07.018
- Holland, J.M., Birkett, T., Southway, S., 2009. Contrasting the farm-scale spatio-temporal
- dynamics of boundary and field overwintering predatory beetles in arable crops.
- BioControl 54, 19–33. doi:10.1007/s10526-008-9152-2
- Holland, J.M., Luff, M.L., 2000. The effects of agricultural practices on Carabidae in
- temperate agroecosystems. Integr. Pest Manag. Rev. 5, 109–129.
- 603 doi:10.1023/A:1009619309424
- Holzschuh, A., Steffan-Dewenter, I., Tscharntke, T., 2009. Grass strip corridors in agricultural
- landscapes enhance nest-site colonization by solitary wasps. Ecol. Appl. 19, 123–132.
- doi:10.1890/08-0384.1
- Köhler, H.-R., Triebskorn, R., 2013. Population Level and Beyond? Wildlife Ecotoxicology
- of Pesticides: Can We Track Effects to the Wildlife Ecotoxicology of Pesticides: Can We
- Track Effects to the Population Level and Beyond? Sci. 341 759, 759–765.
- doi:10.1126/science.1237591
- Lafage, D., Pétillon, J., 2016. Relative importance of management and natural flooding on

- spider, carabid and plant assemblages in extensively used grasslands along the Loire.
- Basic Appl. Ecol. 17, 535–545. doi:10.1016/j.baae.2016.04.002
- Lafage, D., Sibelle, C., Secondi, J., Canard, A., Pétillon, J., 2015. Short-term resilience of
- arthropod assemblages after spring flood, with focus on spiders (Arachnida: Araneae)
- and carabids (Coleoptera: Carabidae). Ecohydrology 8, 1584–1599.
- doi:10.1002/eco.1606
- 618 Lambeets, K., Vandegehuchte, M.L., Maelfait, J.P., Bonte, D., 2008. Understanding the
- 619 impact of flooding on trait-displacements and shifts in assemblage structure of predatory
- arthropods on river banks. J. Anim. Ecol. 77, 1162–1174. doi:10.1111/j.1365-
- 621 2656.2008.01443.x
- 622 Lang, A.G., 2000. The pitfalls of pitfalls: a comparison of pitfall trap catches and absolute
- density estimates of epigeal invertebrate predators in arable land. J. Pest Sci. (2004). 73,
- 624 99–106. doi:10.1007/bf02956438
- 625 Langellotto, G.A., Denno, R.F., 2004. Responses of invertebrate natural enemies to complex-
- structured habitats: A meta-analytical synthesis. Oecologia 139, 1–10.
- doi:10.1007/s00442-004-1497-3
- 628 Larrivée, M., Buddle, C.M., 2009. Diversity of canopy and understorey spiders in north-
- temperate hardwood forests. Agric. For. Entomol. 11, 225–237. doi:10.1111/j.1461-
- 630 9563.2008.00421.x
- 631 Legendre, P., Legendre, L., 1998. Numerical Ecology. Elsevier Sci. BV, Amsterdam 24, 870.
- doi:10.1017/CBO9781107415324.004
- 633 Lövei, G.L., Sunderland, K.D., 1996. Ecology and Behavior of Ground Beetles (Coleoptera:
- 634 Carabidae). Annu. Rev. Entomol. 41, 231–256.

- 635 Luff, M.L., 1998. Provisional atlas of the ground beetles (Coleoptera, Carabidae) of Britain.
- Biological Records Centre, Huntingdon.
- 637 Marc, P., Canard, A., Ysnel, F., 1999. Spiders (Araneae) useful for pest limitation and
- 638 bioindication. Agric. Ecosyst. Environ. 74, 229–273. doi:10.1016/S0167-
- 639 8809(99)00038-9
- Marini, L., Fontana, P., Scotton, M., Klimek, S., 2008. Vascular plant and Orthoptera
- diversity in relation to grassland management and landscape composition in the
- European Alps. J. Appl. Ecol. 45, 361–370. doi:10.1111/j.1365-2664.2007.01402.x
- Marshall, E.J.P., Moonen, A.C., 2002. Field margins in northern Europe: Integrating
- agricultural, environmental and biodiversity functions. Agric. Ecosyst. Environ. 89, 5–
- 645 21. doi:10.1016/S0167-8809(01)00315-2
- Marshall, E.J.P., West, T.M., Kleijn, D., 2006. Impacts of an agri-environment field margin
- prescription on the flora and fauna of arable farmland in different landscapes. Agric.
- 648 Ecosyst. Environ. 113, 36–44. doi:10.1016/j.agee.2005.08.036
- Martin H. Schmidt, Clough, Y., Schulz, W., Westphalen, A., Tscharntke, T., 2006. Capture
- Efficiency and Preservation Attributes of Different Fluids in Pitfall Traps. J. Arachnol.
- 651 34, 159–162. doi:10.1636/T04-95.1
- Menalled, F.D., Lee, J.C., Landis, D.A., 1999. Manipulating carabid beetle abundance alters
- prey removal rates in corn fields. BioControl 43, 441–456.
- doi:10.1023/A:1009946004251
- Mertens, J., Beladjal, L., Janssens, F., Matthys, P., 2007. Pitfall trapping in flooding habitats:
- A new technique reveals Archisotoma pulchella (Collembola: Isotomidae) as new to the
- 657 Belgian fauna. Belgian J. Zool. 137, 177–181.

- Meyer, B., Jauker, F., Steffan-Dewenter, I., 2009. Contrasting resource-dependent responses
- of hoverfly richness and density to landscape structure. Basic Appl. Ecol. 10, 178–186.
- doi:10.1016/j.baae.2008.01.001
- Morris, M.G., 2000. The effects of structure and its dynamics on the ecology and conservation
- of arthropods in British grasslands. Biol. Conserv. 95, 129–142. doi:10.1016/S0006-
- 663 3207(00)00028-8
- Öberg, S., Ekbom, B., Bommarco, R., 2007. Influence of habitat type and surrounding
- landscape on spider diversity in Swedish agroecosystems. Agric. Ecosyst. Environ. 122,
- 666 211–219. doi:10.1016/j.agee.2006.12.034
- Oksanen, J., Blanchet, F.G., Kindt, R., Legendre, P., Minchin, P.R., O'Hara, R.B., Simpson,
- G.L., Solymos, P., Stevens, M.H.H., Wagner, H., 2017. vegan: Community Ecology
- Package. R package version 2.4-2.
- Östman, Ö., Ekbom, B., Bengtsson, J., 2001. Landscape heterogeneity and farming practice
- influence biological control Basic and Applied Ecology. Basic Appl. Ecol 2, 365–371.
- doi:10.1078/1439-1791-00072
- Pearce, J.L., Venier, L.A., 2006. The use of ground beetles (Coleoptera: Carabidae) and
- spiders (Araneae) as bioindicators of sustainable forest management: A review. Ecol.
- 675 Indic. 6, 780–793. doi:10.1016/j.ecolind.2005.03.005
- Pétillon, J., Georges, A., Canard, A., Lefeuvre, J.C., Bakker, J.P., Ysnel, F., 2008. Influence
- of abiotic factors on spider and ground beetle communities in different salt-marsh
- 678 systems. Basic Appl. Ecol. 9, 743–751. doi:10.1016/j.baae.2007.08.007
- 679 Prieto-Benítez, S., Méndez, M., 2011. Effects of land management on the abundance and
- richness of spiders (Araneae): A meta-analysis. Biol. Conserv. 144, 683–691.

doi:10.1016/j.biocon.2010.11.024

- Puech, C., Baudry, J., Joannon, A., Poggi, S., Aviron, S., 2014. Organic vs. conventional
- farming dichotomy: Does it make sense for natural enemies? Agric. Ecosyst. Environ.
- 684 194, 48–57. doi:10.1016/j.agee.2014.05.002
- Puech, C., Poggi, S., Baudry, J., Aviron, S., 2015. Do farming practices affect natural enemies
- at the landscape scale? Landsc. Ecol. 30, 125–140. doi:10.1007/s10980-014-0103-2
- Purtauf, T., Roschewitz, I., Dauber, J., Thies, C., Tscharntke, T., Wolters, V., 2005.
- Landscape context of organic and conventional farms: Influences on carabid beetle
- diversity. Agric. Ecosyst. Environ. 108, 165–174. doi:10.1016/j.agee.2005.01.005
- R Core Team, 2016. R: A language and environment for statistical computing. R Foundation
- for Statistical Computing.
- Rainio, J., Niemelä, J.K., 2003. Ground beetles (Coleoptera: Carabidae) as bioindicators.
- 693 Biodivers. Conserv. 12, 487–506. doi:10.1023/A:1022412617568
- Riechert, S.E., Lawrence, K., 1997. Test for predation effects of single versus multiple species
- of generalist predators: Spiders and their insect prey. Entomol. Exp. Appl. 84, 147–155.
- 696 doi:10.1023/A:1003045407626
- Roubinet, E., Birkhofer, K., Malsher, G., Staudacher, K., Ekbom, B., Traugott, M., Jonsson,
- M., 2017. Diet of generalist predators reflects effects of cropping period and farming
- 699 system on extra- and intraguild prey. Ecol. Appl. 27, 1167–1177. doi:10.1002/eap.1510
- Rundlöf, M., Bengtsson, J., Smith, H.G., 2008. Local and landscape effects of organic
- farming on butterfly species richness and abundance. J. Appl. Ecol. 45, 813–820.
- 702 doi:10.1111/j.1365-2664.2007.01448.x

- Rundlöf, M., Smith, H.G., 2006. The effect of organic farming on butterfly diversity depends
- on landscape context. J. Appl. Ecol. 43, 1121–1127. doi:10.1111/j.1365-
- 705 2664.2006.01233.x
- Rusch, A., Birkhofer, K., Bommarco, R., Smith, H.G., Ekbom, B., 2015. Predator body sizes
- and habitat preferences predict predation rates in an agroecosystem. Basic Appl. Ecol.
- 708 16, 250–259. doi:10.1016/j.baae.2015.02.003
- Rusch, A., Birkhofer, K., Bommarco, R., Smith, H.G., Ekbom, B., 2014. Management
- intensity at field and landscape levels affects the structure of generalist predator
- 711 communities. Oecologia 175, 971–983. doi:10.1007/s00442-014-2949-z
- Schmidt, M.H., Lauer, A., Purtauf, T., Thies, C., Schaefer, M., Tscharntke, T., 2003. Relative
- importance of predators and parasitoids for cereal aphid control. Proc. R. Soc. B Biol.
- 714 Sci. 270, 1905–1909. doi:10.1098/rspb.2003.2469
- Schmidt, M.H., Roschewitz, I., Thies, C., Tscharntke, T., 2005. Differential effects of
- landscape and management on diversity and density of ground-dwelling farmland
- 717 spiders. J. Appl. Ecol. 42, 281–287. doi:10.1111/j.1365-2664.2005.01014.x
- Schmidt, M.H., Thies, C., Nentwig, W., Tscharntke, T., 2008. Contrasting responses of arable
- spiders to the landscape matrix at different spatial scales. J. Biogeogr. 35, 157–166.
- 720 doi:10.1111/j.1365-2699.2007.01774.x
- 721 Schmidt, M.H., Tscharntke, T., 2005. Landscape context of sheetweb spider (Araneae:
- Linyphiidae) abundance in cereal fields. J. Biogeogr. 32, 467–473. doi:10.1111/j.1365-
- 723 2699.2004.01244.x
- Schneider, M.K., Lüscher, G., Jeanneret, P., Arndorfer, M., Ammari, Y., Bailey, D., Balázs,
- K., Báldi, A., Choisis, J.-P., Dennis, P., Eiter, S., Fjellstad, W., Fraser, M.D., Frank, T.,

- Friedel, J.K., Garchi, S., Geijzendorffer, I.R., Gomiero, T., Gonzalez-Bornay, G., Hector,
- A., Jerkovich, G., Jongman, R.H.G., Kakudidi, E., Kainz, M., Kovács-Hostyánszki, A.,
- Moreno, G., Nkwiine, C., Opio, J., Oschatz, M.-L., Paoletti, M.G., Pointereau, P.,
- Pulido, F.J., Sarthou, J., Siebrecht, N., Sommaggio, D., Turnbull, L. a, Wolfrum, S.,
- Herzog, F., 2014. Gains to species diversity in organically farmed fields are not
- propagated at the farm level. Nat. Commun. 5, 4151. doi:10.1038/ncomms5151
- Simonneau, M., Courtial, C., Pétillon, J., 2016. Phenological and meteorological determinants
- of spider ballooning in an agricultural landscape. C. R. Biol. 339, 408–416.
- 734 doi:10.1016/j.crvi.2016.06.007
- Stoate, C., Boatman, N., Borralho, R., Carvalho, C.R., Snoo, G.R. d., Eden, P., 2001.
- Ecological impacts of arable intensification in Europe. J. Environ. Manage. 63, 337–365.
- 737 doi:10.1006/jema.2001.0473
- 5tokmane, M., Spungis, V., 2016. The influence of vegetation structure on spider species
- richness, diversity and community organization in the Apsuciems calcareous fen,
- 740 Latvia. Anim. Biodivers. Conserv. 32.2, 221–236.
- 741 Štokmane, M., Spungis, V., 2014. Diversity of grass-dwelling spiders (Arachnida: Araneae)
- in calcareous fens of the Coastal Lowland, Latvia. J. Insect Conserv. 18, 757–769.
- 743 doi:10.1007/s10841-014-9677-x
- Straub, C.S., Finke, D.L., Snyder, W.E., 2008. Are the conservation of natural enemy
- biodiversity and biological control compatible goals? Biol. Control 45, 225–237.
- 746 doi:10.1016/j.biocontrol.2007.05.013
- Straub, C.S., Snyder, W.E., 2006. Species identity dominates the relationship between
- predator biodiversity and herbivore suppression. Ecology 87, 277–282. doi:10.1890/05-

- 750 Ter Braak, C.J., Šmilauer, P., 2002. CANOCO reference manual and CanoDraw for Windows
- user's guide: software for canonical community ordination (version 4.5). Ithaca, NY,
- 752 USA.
- 753 Thies, C., Haenke, S., Scherber, C., Bengtsson, J., Bommarco, R., Clement, L.W., Ceryngier,
- P., Dennis, C., Emmerson, M., Gagic, V., Hawro, V., Liira, J., Weisser, W.W., Winqvist,
- 755 C., Tscharntke, T., 2011. The relationship between agricultural intensification and
- biological control: experimental tests across Europe. Ecol. Appl. 21, 2187–2196.
- 757 doi:10.1890/10-0929.1
- 758 Topping, C.J., Sunderland, K.D., 1992. Limitations to the Use of Pitfall Traps in Ecological
- 759 Studies Exemplified by a Study of Spiders in a Field of Winter Wheat. J. Appl. Ecol. 29,
- 760 485. doi:10.2307/2404516
- Tscharntke, T., Clough, Y., Wanger, T.C., Jackson, L., Motzke, I., Perfecto, I., Vandermeer,
- J., Whitbread, A., 2012a. Global food security, biodiversity conservation and the future
- of agricultural intensification. Biol. Conserv. 151, 53–59.
- 764 doi:10.1016/j.biocon.2012.01.068
- Tscharntke, T., Klein, A.M., Kruess, A., Steffan-Dewenter, I., Thies, C., 2005. Landscape
- perspectives on agricultural intensification and biodiversity Ecosystem service
- 767 management. Ecol. Lett. 8, 857–874. doi:10.1111/j.1461-0248.2005.00782.x
- Tscharntke, T., Tylianakis, J.M., Rand, T.A., Didham, R.K., Fahrig, L., Batáry, P., Bengtsson,
- J., Clough, Y., Crist, T.O., Dormann, C.F., Ewers, R.M., Fründ, J., Holt, R.D.,
- Holzschuh, A., Klein, A.M., Kleijn, D., Kremen, C., Landis, D.A., Laurance, W.,
- Lindenmayer, D., Scherber, C., Sodhi, N., Steffan-Dewenter, I., Thies, C., van der

- Putten, W.H., Westphal, C., 2012b. Landscape moderation of biodiversity patterns and
- processes eight hypotheses. Biol. Rev. 87, 661–685. doi:10.1111/j.1469-
- 774 185X.2011.00216.x
- Tuck, S.L., Winqvist, C., Mota, F., Ahnström, J., Turnbull, L.A., Bengtsson, J., 2014. Land-
- use intensity and the effects of organic farming on biodiversity: A hierarchical meta-
- analysis. J. Appl. Ecol. 51, 746–755. doi:10.1111/1365-2664.12219
- Uetz, G.W., 1991. Habitat Structure and Spider Foraging. Pp. 325–348. In Habitat Structure;
- the Physical Arrangement of Objects in Space. (E.D. McCoy, S.A. Bell, H.R.
- 780 Mushinsky, eds.) London: Chapman and Hall.
- 781 Uetz, G.W., Unzicker, J.D., Journal, S., May, N., 1976. Pitfall Trapping in Ecological Studies
- of Wandering Spiders. J. Arachnol. 3, 101–111.
- Varet, M., Burel, F., Lafage, D., Petillon, J., 2013. Age-dependent colonization of urban
- habitats: a diachronic approach using carabid beetles and spiders. Anim. Biol. 63, 257–
- 785 269. doi:10.1163/15707563-00002410
- Winqvist, C., Bengtsson, J., Aavik, T., Berendse, F., Clement, L.W., Eggers, S., Fischer, C.,
- Flohre, A., Geiger, F., Liira, J., Pärt, T., Thies, C., Tscharntke, T., Weisser, W.W.,
- Bommarco, R., 2011. Mixed effects of organic farming and landscape complexity on
- farmland biodiversity and biological control potential across Europe. J. Appl. Ecol. 48,
- 790 570–579. doi:10.1111/j.1365-2664.2010.01950.x
- 791 Zuur, A.F., Ieno, E.N., Walker, N.J., Saveliev, A.A., Smith, G.M., 2009. Mixed Effects
- Models and Extensions in Ecology with R. Springer Science and Business Media.

794 **Supplementary materials** Table A.1 795 Taxonomic list of spider species, and their abbreviation. 796 Table A.2 797 798 Taxonomic list of carabid species, and their abbreviation. Fig. A.1. Clustering method on all the qualitative and quantitative, local and landscape 799 variables (see Table 1 for details). 800 Fig. A.2. Model-averaged coefficients (Estimates) \pm 95% confidence intervals (whiskers) for 801 activity-density of (a) spiders, (b) carabids and species richness of (c) spiders, (d) carabids. 802 803 Points to the left of the median line are negative relationships, to the right positive. Black points and whiskers indicate variables with statistically significant effect, gray are those with 804 no significant effect. The effect was considered statistically significant if the 95% CI did not 805 overlap zero. 806 807 Fig. A.3. Non-metric multi-dimensional scaling ordination (NMDS) based on Bray-Curtis dissimilarities in spider activity-density within the farming system (OF vs. CF). Fields in OF 808

Fig. A.4. Non-metric multi-dimensional scaling ordination (NMDS) based on Bray-Curtis

dissimilarities in carabid activity-density within the farming system (OF vs. CF). Fields in OF

are green coloured, while the fields in CF are red coloured.

are green coloured, while the fields in CF are red coloured.

812

813

811

809

Tables

Table 1

816 Complete list of local and landscape variables measured in the study, with their type

817 (qualitative vs. quantitative), unit, min-max and mean (together with the standard error).

Scale	Variable Name	Description	Variable type	Unit/class	Min-Max	Mean (±SE)
Field sc		•	<u> </u>		•	
		Field farming system				
	Far_Syst	(organic vs conventional)	qualitative	OF vs CF	-	-
				D D I I	1-3	$2.28 (\pm 0.11)$
	Moy_ble	Ground covered by wheat	qualitative	Braun-Blanquet index	1-5	1.04 (+0.10)
	Moy_adv	Ground covered by weeds	qualitative	Braun-Blanquet index	1-5	$1.94 (\pm 0.19)$
	wioy_dav	Ground covered by weeds	quantative	Braun Blanquet mack	63.75-142.5	88.1 (±2.5)
	AH_veg	Average vegetation height	quantitative	cm		, ,
					6.75-33	19.3 (±0.92)
	Moy_nbplt	Wheat density	quantitative	number of stems per m ²		
Landsco	ape scale (500m rad					
	OF 1 1	Proportion of organic		٥/ ٢	3.49-29.22	18.22 (±1.4)
	OF_landscape	farming Description of conventional	quantitative	% of cover	12 10 05 7	
	CF_landscape	Proportion of conventional farming	quantitative	% of cover	42.48-86.5	66.24 (±1.7)
	Cr_ianuscape	Proportion of missing data	quantitative	70 OI COVEI	5.64-31.47	15.53 (±1.1)
	NR	regarding farming type	quantitative	% of cover	3.04-31.47	13.33 (±1.1)
	1121	regarding ranning expe	quantitutivo	70 01 00 701	25.53-84.05	56.5 (±2)
	Farm_anl	Annual crops	quantitative	% of cover		, ,
	.	D : : 1		0/ 5	6.27-45.57	$28.5 (\pm 1.7)$
	Farm_inter	Perinnial crops	quantitative	% of cover	0.001-23.89	3.9 (±0.96)
	Wood	Proportion of Wood	quantitative	% of cover	0.001-23.89	3.9 (±0.90)
	11000	Troportion of Wood	quantitutivo	70 01 00 001	0.001-2.17	$0.5 (\pm 0.08)$
	Grass_strips	Proportion of Grass strips	quantitative	% of cover		
	3.6	D (3) ()		0/ 6	6.03-45.27	28 (±1.7)
	Meadow	Proportion of Meadow	quantitative	% of cover	2.36-20.35	0.2 (+0.72)
	Road_Frame	Proportion of built areas	quantitative	% of cover	2.30-20.33	$9.3 (\pm 0.73)$
	Roud_1 faine	Proportion of water	quantitutive	70 OI COVCI	0.001-4.31	0.7 (±0.16)
	Water	elements	quantitative	% of cover	0.001 1.31	0.7 (±0.10)
			•		3692.63-	6933.21
					11134.3	(± 317)
	Hedge	Hedgerow lengh	quantitative	m		

Table 2

Model-averaged coefficients estimates from the averaged best-fitting models predicting spider and carabid activity-density and species richness in relation to local and landscape variables and their 95% confidence interval (CI). Non-significant results are shown only if they were retained in the model; significant results are shown in bold and marked with asterisks (*: 0.05 , **: <math>0.01 and ***: <math>p < 0.001).

Full average	Estimate	Std. Error	Adjusted SE	z value	Pr(> z)	CI
(a) Spider Activity density						
Far_Syst	-0.355765	0.069666	0.069846	5.094	<0.001 ***	0.13689526
AH_veg	-0.217088	0.083084	0.0833	2.606	0.009 **	0.16326494
Grass_strips	0.133842	0.102286	0.102507	1.306	0.191	0.20571637
Meadow	-0.25457	0.087261	0.087498	2.909	0.003 **	0.17149204
Wood	0.030623	0.098039	0.098295	0.312	0.755	0.19265434
Far_Syst:Grass_strips	0.372817	0.190153	0.190432	1.958	0.050.	0.33419057
Far_Syst:Wood	-0.574069	0.144602	0.144977	3.96	<0.001 ***	0.28415074
Far_Syst:Meadow	0.083383	0.129895	0.130037	0.641	0.521	0.37447995
OF_landscape	0.030174	0.066225	0.066321	0.455	0.649	0.23933703
Hedge	0.007198	0.035587	0.035653	0.202	0.840	0.23121912
(b) Carabid Activity density						
Far_Syst	0.561786	0.161937	0.162357	3.46	<0.001 ***	0.06247381
Grass_strips	0.42724	0.19173	0.192201	2.223	0.026 *	0.07830962
Wood	-0.075344	0.147521	0.14771	0.51	0.609	0.06927828
Far_Syst:Grass_strips	0.181845	0.304353	0.30474	0.597	0.550	0.10416957
OF_landscape	0.098848	0.164958	0.165188	0.598	0.549	0.06462907
Hedge	-0.006525	0.058333	0.058469	0.112	0.911	0.1011686
Far_Syst:Hedge	-0.040712	0.167294	0.167429	0.243	0.807	
Meadow	-0.035828	0.106245	0.10639	0.337	0.736	0.31821331
(c) Spider Species richness						0.37670913
Far_Syst	-0.187147	0.031789	0.031875	5.871	<0.001 ***	0.49953749
AH_veg	-0.083503	0.03985	0.039955	2.09	0.036 *	0.91717591
Meadow	-0.060389	0.049242	0.049324	1.224	0.220	0.22672361
Grass_strips	0.00479	0.019641	0.019679	0.243	0.807	0.45806267
Hedge	-0.002454	0.016324	0.016362	0.15	0.880	0.1548897
Wood	0.002429	0.017275	0.017316	0.14	0.888	0.49580823
(d) Carabid Species richness						
Far_Syst	0.12681	0.04692	0.04705	2.696	0.007 **	0.09220482
Grass_strips	0.1498	0.04949	0.04963	3.019	0.002 **	0.09726138
Meadow	-0.0962	0.04631	0.04644	2.071	0.038 *	0.09101474
OF_landscape	0.15166	0.05042	0.05056	3	0.002 **	0.09910058
Wood	-0.21627	0.05179	0.05193	4.165	<0.001 ***	0.10178075

Far_Syst:Grass_strips	0.28175	0.10361	0.1039	2.712	0.006**	0.20363693
Far_Syst:Meadow	-0.20307	0.09127	0.09152	2.219	0.026 *	0.17938587
Far_Syst:Wood	-0.2105	0.09666	0.09692	2.172	0.029 *	0.18996042
AH_veg	-0.01416	0.03384	0.03389	0.418	0.676	0.12846965
Far_Syst:OF_landscape	-0.01844	0.05922	0.05933	0.311	0.756	0.26189057

- 829 Figures
- 830 Fig. 1. Comparison of activity-densities and species richness of spiders between organic and
- conventional farming. ***: significant effect identified in GLMM. Outliers are represented by
- red triangle.
- 833 Fig. 2. Activity-density of spiders depending on the percentage of wood (a) and grass strip
- 834 (b).
- Fig. 3. Comparison of activity-densities and species richness of carabids between organic and
- conventional farming. ***: significant effect identified in GLMM. Outliers are represented by
- red triangle.
- 838 **Fig. 4.** Activity-density of carabids depending on the percentage of wood (a), meadow (b) and
- grass strip (c).
- 840 Fig. 5. Species richness of carabids depending on the percentage of the organic farming in the
- landscpe.
- Fig. 6. Redundancy analysis ordinations (RDA) diagram representing the effects of local and
- landscape variables on spider assemblages. The ordination shows the significant continuous
- variable "wood" and the factorial variable "Farming system". Variables and species are
- represented by their abbreviations (see Tables 1 and A.1, respectively). Fields under organic
- farming are represented by the letter "O" and those under conventional ones by the letter "C".
- 847 Fig. 7. Redundancy analysis ordinations (RDA) diagram representing the effects of local and
- landscape variables on carabid assemblages. The ordination shows the significant continuous
- variable "wood" and the factorial variable "Farming system". Variables and species are
- represented by their abbreviations (see Tables 1 and A.2, respectively). Fields under organic
- farming are represented by the letter "O" and those under conventional ones by the letter "C".

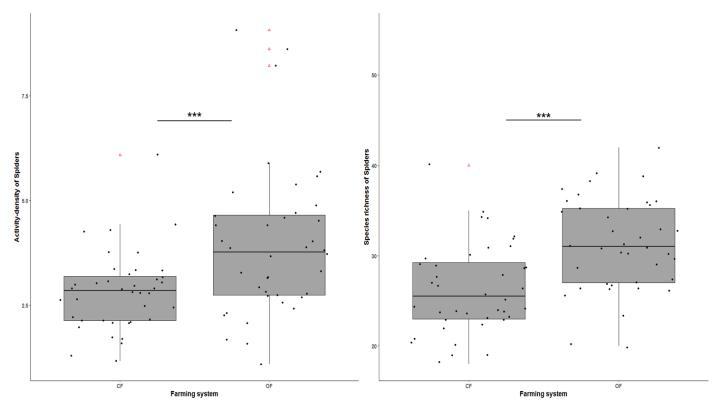
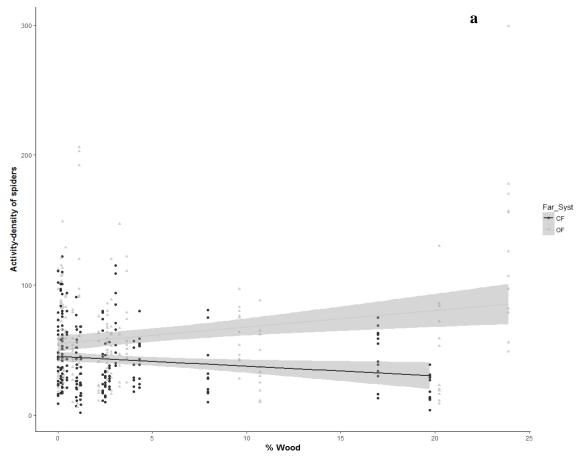


Fig. 1 853



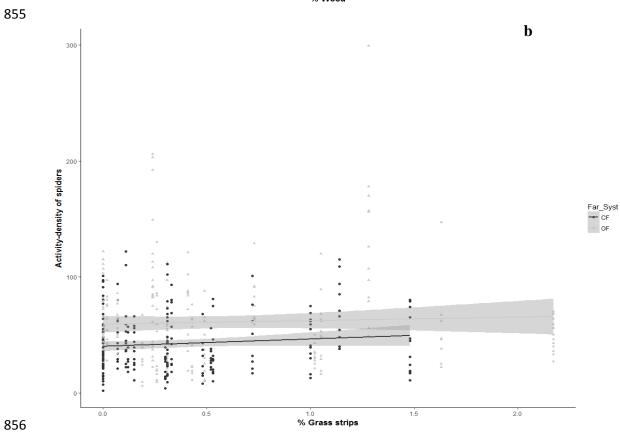


Fig. 2

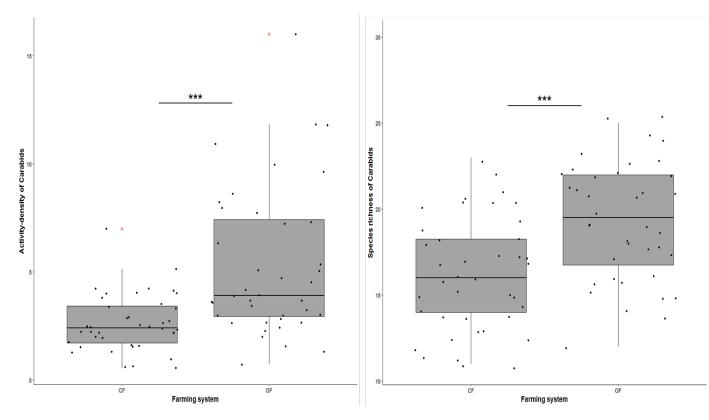
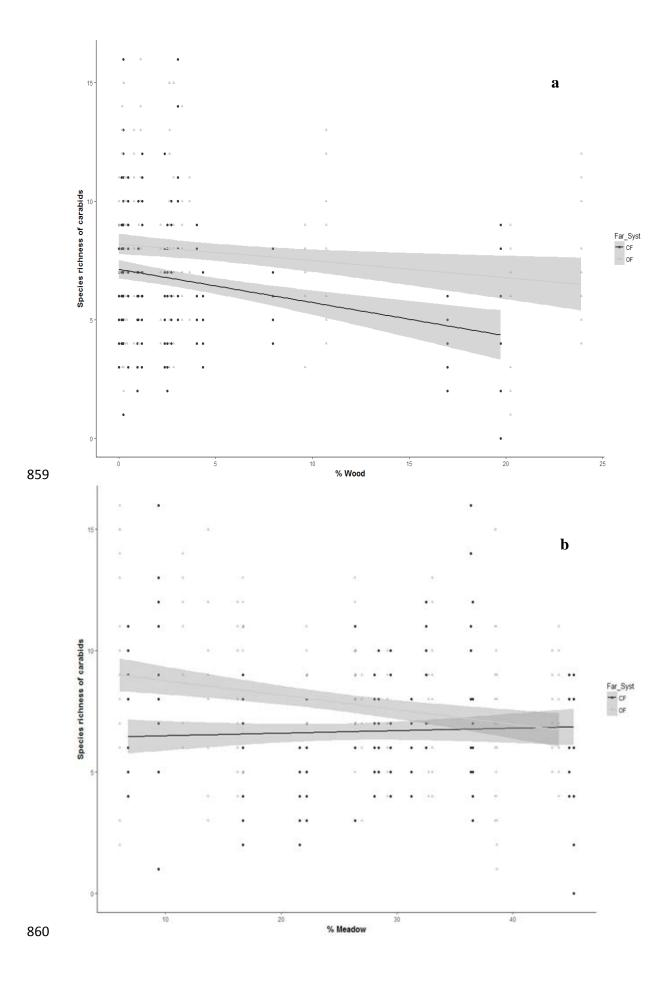
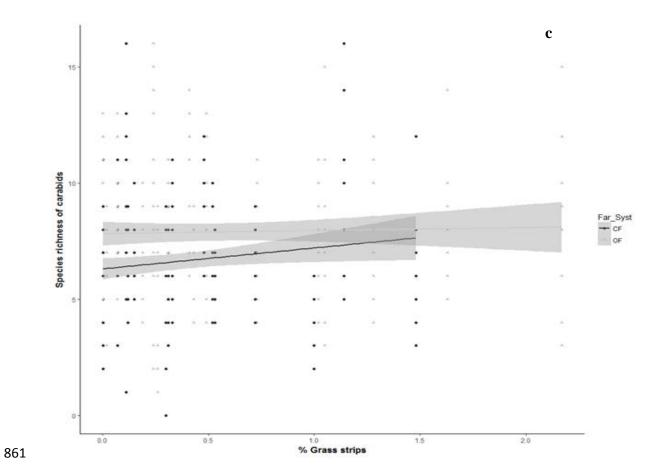


Fig. 3.





862 **Fig. 4.**

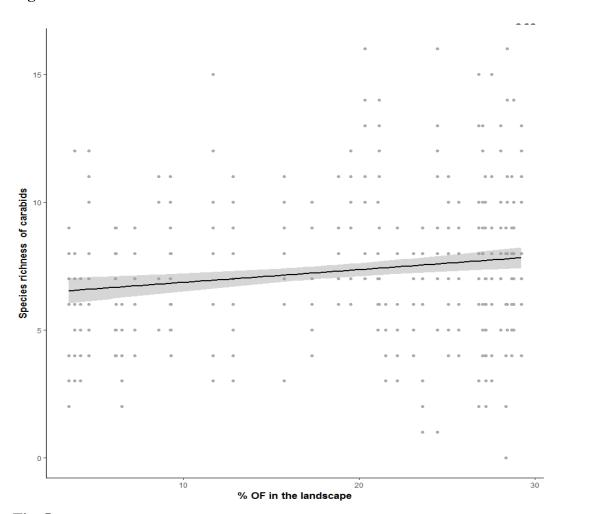


Fig. 5.

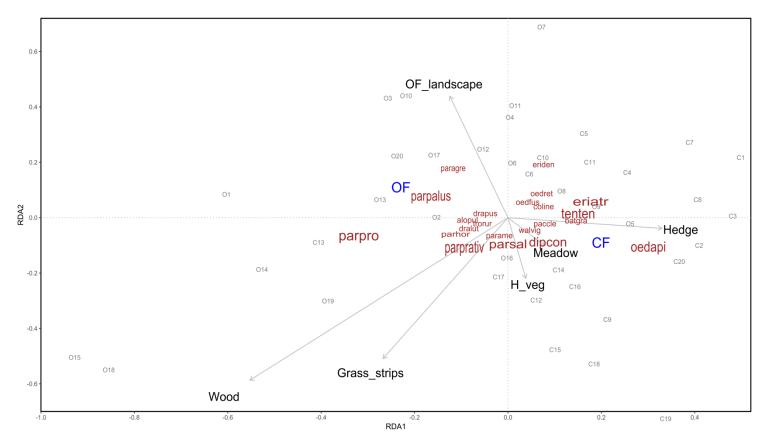


Fig. 6

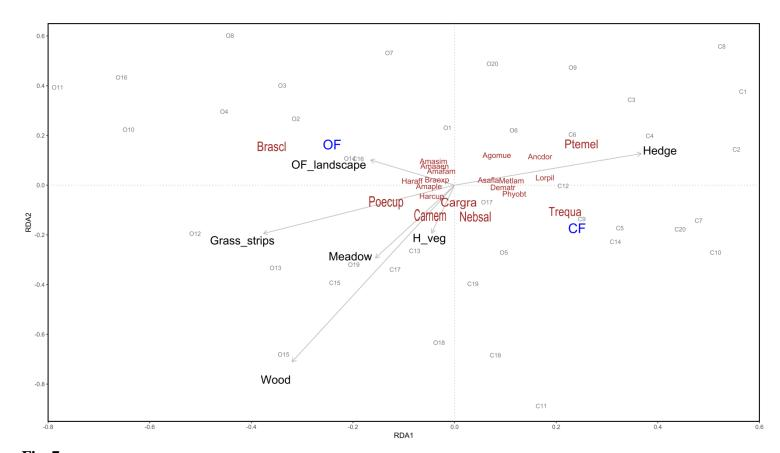


Fig. 7