

Ruthenium catalyzed β -C(sp(3))-H functionalization on the 'privileged' piperazine nucleus

V. Murugesh, Christian Bruneau, Mathieu Achard, Apurba Ranjan Sahoo, Gangavaram V. M. Sharma, Surisetti Suresh

▶ To cite this version:

V. Murugesh, Christian Bruneau, Mathieu Achard, Apurba Ranjan Sahoo, Gangavaram V. M. Sharma, et al.. Ruthenium catalyzed β -C(sp(3))-H functionalization on the 'privileged' piperazine nucleus. Chemical Communications, 2017, 53 (75), pp.10448-10451. 10.1039/C7CC05604D . hal-01617950

HAL Id: hal-01617950 https://univ-rennes.hal.science/hal-01617950

Submitted on 8 Dec 2017

HAL is a multi-disciplinary open access archive for the deposit and dissemination of scientific research documents, whether they are published or not. The documents may come from teaching and research institutions in France or abroad, or from public or private research centers. L'archive ouverte pluridisciplinaire **HAL**, est destinée au dépôt et à la diffusion de documents scientifiques de niveau recherche, publiés ou non, émanant des établissements d'enseignement et de recherche français ou étrangers, des laboratoires publics ou privés. 15

30

1

5

Ruthenium catalyzed β -C(sp³)–H functionalization on the 'privileged' piperazine nucleus[†]

V. Murugesh,^{ab} Christian Bruneau,^c Mathieu Achard, ^c Apurba Ranjan Sahoo,^c Gangavaram V. M. Sharma^a and Surisetti Suresh *^{ab}

β-C(sp³)-H functionalization on the 'privileged' piperazine nucleus
 has been disclosed using ruthenium catalysis. The ruthenium catalyzed synthesis of a variety of piperazine fused indoles from *ortho*-piperazinyl (hetero)aryl aldehydes is presented. This transformation takes place *via* the dehydrogenation of piperazine followed by an intramolecular nucleophilic addition of the transient enamine
 moiety onto the carbonyl group and aromatization cascade.

C(sp³)-H activation-functionalization has emerged as an important area of research in modern organic synthesis.¹ C(sp³)-H activation-functionalization of aliphatic (cyclic) amines provides a tool for the synthesis of various nitrogen containing derivatives including N-heterocycles. Generally,

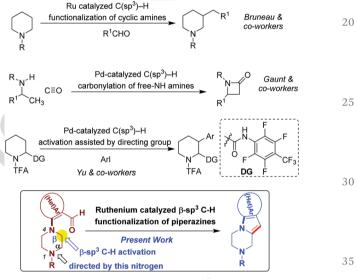
 $C(sp^3)$ -H functionalization on the α -carbon to the nitrogen atom is well reported^{1,2} while that on the β -carbon to nitrogen has received considerably less attention.³ The group of Bruneau 35 has reported ruthenium catalyzed β -C(sp³)-H functionalization of saturated cyclic amines.⁴ Gaunt and co-workers have reported the transformation of aliphatic amines to β -lactams

enabled by palladium catalyzed β-C-H carbonylation.⁵ Yu and co-workers have described a directing group assisted Pd/NHC
catalyzed β-C(sp³)-H arylation of saturated cyclic amines (Scheme 1).⁶ However, the C-H functionalization of piperazines

- has received significantly less attention despite the prominence of this 'privileged' moiety in several life-saving marketed drugs and continues to be important in drug discovery programs.⁷
- 45 This is probably due to the presence of two 1,4-nitrogen atoms

^a Organic and Biomolecular Chemistry Division, CSIR-Indian Institute of Chemical Technology (CSIR-IICT), Hyderabad 500 007, India. E-mail: surisetti@iict.res.in, suresh.surisetti@yahoo.in

^c UMR6226, Institut des Sciences Chimiques de Rennes, Université de Rennes1, Organometallics: Materials and Catalysis, Campus de Beaulieu, 35042 Rennes Cedex, France



Scheme 1 Recent selected examples on β -C(sp³)–H functionalization of (cyclic) amines and present work.

in the ring system, interfering in selectivity and reactivity issues, making them challenging substrates for investigations in the area of C–H functionalization. In spite of these reasons there have been few reports on the α -C(sp³)–H functionalization of piperazines—facilitated by strong bases,⁸ and transition metal-⁹ and photoredox-catalysis.¹⁰ However, the β -C(sp³)–H functionalization of piperazine remains a challenging problem.

Herein we report β -C(sp³)-H functionalization on the 'privileged' piperazine nucleus using ruthenium catalysis (Scheme 1). We envisaged that ruthenium-catalyzed dehydrogenation on *N*-alkyl piperazine would furnish iminium intermediates *en route* to enamine formation, which would add an electrophile to accomplish the net β -C(sp³)-H functionalization. Accordingly, we chose 2-(4-methylpiperazin-1-yl)benzaldehyde **1a** containing an *N*-methyl group that assists in the enamine formation and an internal carbonyl group tethered to the N(4) of the piperazine to serve as an electrophile. This transformation would eventually

5

15

10

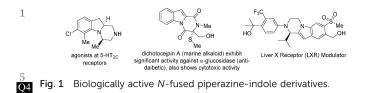
وي 50

55

40

^{50 &}lt;sup>b</sup> Academy of Scientific and Innovative Research (AcSIR), CSIR-Indian Institute of Chemical Technology (CSIR-IICT), Hyderabad 500 007, India

 [†] Electronic supplementary information (ESI) available: Experimental proce ⁵⁵ dures, spectral data, copies of NMR spectra for products. See DOI: 10.1039/
 ^{c7cc05604d}



furnish piperazine fused indole systems, which represent potential compounds in the area of medicinal chemistry due 10 to their wide range of biological activities including 5-HT_{2C} receptor agonists,¹¹ anti-diabetic, cytotoxic¹² and LXR modulator activity¹³ (Fig. 1).

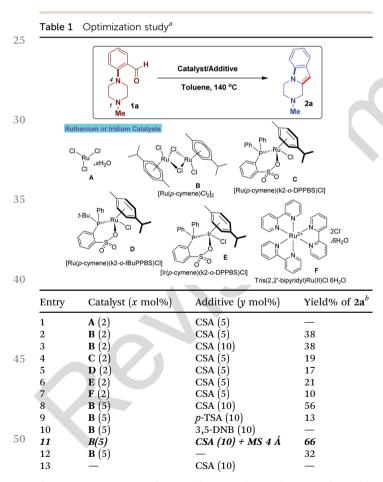
The initial reaction of compound 1a in the presence of RuCl₃·xH₂O and camphorsulfonic acid (CSA) as an additive

15 did not give any β -C(sp³)-H functionalization product (Table 1, entry 1). Much to our delight, using $[Ru(p-cymene)Cl_2]_2$ B as a catalyst in the presence of the CSA additive resulted in the corresponding piperazine fused indole 2a in 38% yield (Table 1, entry 2). Encouraged by this result, we have screened different 20 ruthenium/iridium catalysts and additives in this reaction (for

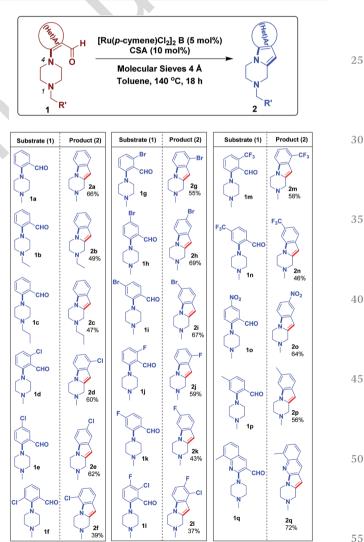
a detailed optimization study, see the ESI⁺). The well-defined

ruthenium and iridium catalysts (C, D and E)¹⁴ bearing a phosphine-benzenesulfonate ligand in the presence of CSA resulted in lower yields of the desired product (Table 1, entries 4-6). The ruthenium catalyst tris(2,2'-bipyridyl)Ru(II)Cl·6H₂O F also gave a low yield of 2a (Table 1, entry 7). Increasing the loading of B to 5 mol% proved to give better results (Table 1, entry 8). The use of other acidic additives such as p-TSA and 3,5-DNB did not give better results (Table 1, entries 9 and 10). When molecular sieves 4 Å (0.5 g) were added to the reaction along with the additive CSA in the presence of B, the corresponding product was isolated in 66% yield (Table 1, entry 11). The absence of CSA as an additive resulted in a lower yield of 2a (Table 1, entry 12), which confirms that the presence of an acid benefits the reaction. This transformation was not successful in the absence of the ruthenium catalyst (Table 1, entry 13).

We selected the optimized conditions reported in entry 11 to study the scope of this transformation (Scheme 2). Initially, the nature of the substituents on the N(1) position of piperazine was checked and it was found that ethyl and *n*-propyl



^{*a*} Reaction conditions: **1a** (0.6 mmol), catalyst ($x \mod \%$), additive ($y \mod \%$), toluene (2 mL). ^b Yields are for isolated products; reactions were performed at 140 °C for 18 h; CSA = camphorsulfonic acid; p-TSA = para-55 toluenesulfonic acid; 3,5-DNB = 3,5-dinitrobenzoic acid; MS = molecular sieves.



Scheme 2 Synthesis of piperazine fused indole derivatives.

20

1

5

10

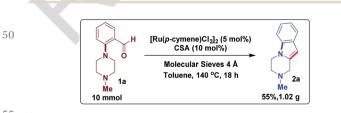
- substituents resulted in moderate yields of the corresponding piperazine fused indoles **2b–c**. It is interesting to note that when *ortho*-piperazinylbenzaldehyde bearing a benzyl group at the N(1) position of the piperazine ring was subjected to the
- optimized conditions, most of the starting material remained unreacted and *N*-benzyl,*N'*-phenylpiperazine resulting from the decarbonylation of the aldehyde was formed in a low amount (see ESI†). This result reveals that the present catalytic system exhibits a different tolerance to the protecting group of the directing nitrogen atom since catalysts C and D were efficient
- for the intermolecular β -C(sp³)–H alkylation by aldehydes starting from cyclic *N*-benzyl amines.^{4a}

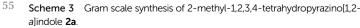
Different *N*-methyl-*N'*-aryl-piperazine compounds 1d-q have been prepared and subjected to the ruthenium catalyzed β -C-H

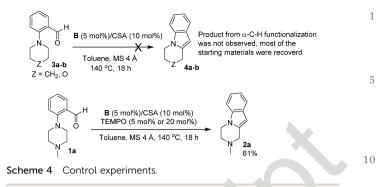
- 15 functionalization reaction. *ortho*-Piperazinyl benzaldehydes
 1d–l bearing halogen substituents like chloro, bromo or fluoro groups at different positions have undergone the β-C(sp³)–H functionalization to afford moderate yields of the corresponding piperazine fused indoles 2d–l under the ruthenium
 20 catalysis conditions. Piperazine fused indoles 2m–o bearing
- electron-withdrawing groups like trifluoromethyl or nitro groups on the benzene ring were obtained in moderate yields. *ortho*-Piperazinyl benzaldehyde **1p** bearing the electrondonating methyl group is a good substrate for this transforma-
- tion, comparable to **1a**. Furthermore, this transformation is not limited to only *ortho*-piperazinyl aromatic aldehydes as N-heteroaryl piperazine like 8-methyl-2-(4-methylpiperazin-1yl)quinoline-3-carbaldehyde **1q** also served as a good substrate in this transformation to afford the corresponding piperazine fused aza-indole system **2q** in good yield. On the other hand, an
- 30 fused aza-indole system **2q** in good yield. On the other hand, an acyl group in place of the carbaldehyde led to an inactive substrate.

Note that the present transformation has enabled us to scale up the reaction to a gram scale for the synthesis 2-methyl-1,2,3,4tetrahydropyrazino[1,2-*a*]indole **2a** in good yield (Scheme 3).

We have performed control experiments to know whether the reaction proceeds through α- or β-C(sp³)-H activation and to get insights into the mechanism. The reactions of *ortho-N*-piperidinyl or *ortho-N*-morpholinyl benzaldehyde derivatives
3a-b under the present ruthenium catalysis conditions did not give the products 4a-b arising from α-C(sp³)-H functionalization, while most of the substrates remained unreacted (Scheme 4, top). These experiments suggest that in the presence of the ruthenium catalyst, the β-C(sp³)-H activation-45 functionalization takes place on the piperazine nucleus where the *N*-alkyl part of the piperazine plays an essential role.



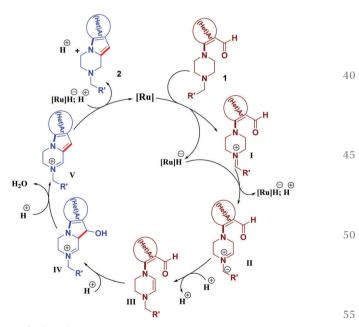




The radical pathway *en route* to piperazine fused indoles may be ruled out since the addition of TEMPO did not affect the ruthenium catalyzed reaction of *ortho-N*-piperazinyl benzaldehyde **1a** (Scheme 4, bottom).

Based on the control experiments and literature reports,⁴ a plausible mechanism for the present ruthenium catalyzed β -C-H functionalization is depicted in Scheme 5. Piperazine 1 may be converted to the corresponding iminium intermediate I in the presence of a ruthenium catalyst *via* hydrogen transfer. The intermediate I would then give azomethine ylide II along with ruthenium hydride species, after hydrogen abstraction. The presence of an acid might promote the formation of enamine intermediate IV. This would attack the carbonyl group to give intermediate IV. This would then undergo aromatization *via* dehydration to afford intermediate V, and the iminium part of it could be reduced by the ruthenium hydride species to furnish the piperazine fused indole 2.

In conclusion, we have developed an unprecedented ruthenium catalyzed β -C(sp³)–H functionalization on the 'privileged' piperazine nucleus. The ruthenium-catalyzed dehydrogenation and hydrogen auto-transfer process appears to be the key for



Scheme 5 Plausible mechanism.

15

20

25

30

- 1 this successful transformation. This protocol complements the few available catalytic methods for α -C(sp³)–H functionalization of piperazines. Various piperazine fused indole derivatives have been synthesized using the presented method. The opti-
- 5 mized method enabled the gram scale synthesis of a representative piperazine fused indole derivative. Explorations are underway on the intermolecular β -C(sp³)–H functionalization using different coupling partners on piperazine and related systems using well-defined ruthenium catalysts.
- 10 We thank the Indo-French Centre for the Promotion of Advanced Research (CEFIPRA/IFCPAR No. 5105-4) for financial support. V. M. thanks UGC, New Delhi, for financial support. A. R. S. thanks CEFIPRA for financial support.

¹⁵ Conflicts of interest

Notes and references

- For recent selected reviews on C(sp³)-H activation-functionalization, see: (a) H. Yi, G. Zhang, H. Wang, Z. Huang, J. Wang, A. K. Singh and A. Lei, *Chem. Rev.*, 2017, **117**, 9016; (b) J. He, M. Wasa, K. S. L. Chan, Q. Shao and J.-Q. Yu, *Chem. Rev.*, 2017, **117**, 8754; (c) H. M. L. Davies and D. Morton, *J. Org. Chem.*, 2016, **81**, 343; (d) W. Zhang, N.-X. Wang and Y. Xing, *Synlett*, 2015, 2088; (e) C. Bruneau, *Top. Organomet. Chem.*, 2014, **48**, 195; (f) G. Rouquet and N. Chatani, *Angew. Chem., Int. Ed.*, 2013, **52**, 11726.
 - 2 For some reviews on C(sp³)-H functionalization on the α-carbon to nitrogen, see: (a) M.-X. Cheng and S.-D. Yang, Synlett, 2017, 159; (b) Y. Qin, J. Lv and S. Luo, Tetrahedron Lett., 2014, 55, 551; (c) E. A. Mitchell, A. Peschiulli, N. Lefevre, L. Meerpoel and B. U. W. Maes, Chem. Eur. J., 2012, 18, 10092; (d) C.-J. Li, Acc. Chem.
 - Res., 2009, 42, 335; (e) H. M. L. Davies and J. R. Manning, Nature, 2008, 451, 417; (f) K. R. Campos, Chem. Soc. Rev., 2007, 36, 1069; (g) S.-I. Murahashi, Angew. Chem., Int. Ed. Engl., 1995, 34, 2443.
 - 3 (a) Z. Tan, H. Jiang and M. Zhang, Org. Lett., 2016, 18, 3174; (b) C. He and M. J. Gaunt, Angew. Chem., Int. Ed., 2015, 54, 15840; (c) J. Shen, D. Cai, C. Kuai, Y. Liu, M. Wei, G. Cheng and X. Cui, J. Org. Chem., 2015, 80, 6584; for a review on remote sp² C-H functionalization,
- 35 2015, 80, 6584; for a review on remote sp² C-H functionalization,

see: (*d*) J. Li, S. D. Sarkar and L. Ackermann, *Top. Organomet. Chem.*, 2016, 55, 217.

- 4 (a) B. Sundararaju, M. Achard, G. V. M. Sharma and C. Bruneau, J. Am. Chem. Soc., 2011, 133, 10340; (b) T. Boudiar, Z. Sahli, B. Sundararaju, M. Achard, Z. Kabouche, H. Doucet and C. Bruneau, J. Org. Chem., 2012, 77, 3674; (c) I. Ozdemir, S. D. Dusunceli, N. Kaloglu, M. Achard and C. Bruneau, J. Organomet. Chem., 2015, 799-800, 311; (d) F. Jiang, M. Achard and C. Bruneau, Chem. Eur. J., 2015, 21, 14319.
- 5 D. Willcox, B. G. N. Chappell, K. F. Hogg, J. Calleja, A. P. Smalley and M. J. Gaunt, *Science*, 2016, **354**, 851.
- 6 S. Ye, W. Yang, T. Coon, D. Fanning, T. Neubert, D. Stamos and J.-Q. Yu, *Chem. Eur. J.*, 2016, **22**, 4748.
- 7 For recent reviews, see: (a) K. E. Gettys, Z. Ye and M. Dai, *Synthesis*, 2017, 2589; (b) Z. Ye, K. E. Gettys and M. Dai, *Beilstein J. Org. Chem.*, 2016, **12**, 702.
- (a) J. D. Firth, P. O'Brien and L. Ferris, J. Am. Chem. Soc., 2016, 138, 651; (b) G. Gelardi, G. Barker, P. O'Brien and D. C. Blakemore, Org. Lett., 2013, 15, 5424; (c) S. P. Robinson, N. S. Sheikh, C. A. Baxter and I. Coldham, Tetrahedron Lett., 2010, 51, 3642; (d) B. P. McDermott, A. D. Campbell and A. Ertan, Synlett, 2008, 875; (e) M. Berkheij, L. van der Sluis, C. Sewing, D. J. den Boer, J. W. Terpstra, H. Hiemstra, W. I. I. Bakker, A. van den Hoogenband and J. H. van Maarseveen, Tetrahedron Lett., 2005, 46, 2369.
- 9 (a) P. R. Payne, P. Garcia, P. Eisenberger, J. C.-H. Yim and L. L. Schafer, *Org. Lett.*, 2013, **15**, 2182; (b) Y. Ishii, N. Chatani, F. Kakiuchi and S. Murai, *Organometallics*, 1997, **16**, 3615.
- 10 (a) A. Noble and D. W. C. MacMillan, J. Am. Chem. Soc., 2014, 136, 11602; (b) C. K. Prier and D. W. C. MacMillan, Chem. Sci., 2014, 5, 4173; (c) A. McNally, C. K. Prier and D. W. C. MacMillan, Science, 2011, 334, 1114.
- S. Röver, D. R. Adams, A. Bénardeau, J. M. Bentley, M. J. Bickerdike, A. Bourson, I. A. Cliffe, P. Coassolo, J. E. P. Davidson, C. T. Dourish, P. Hebeisen, G. A. Kennett, A. R. Knight, C. S. Malcolm, P. Mattei, A. Misra, J. Mizrahi, M. Muller, R. H. P. Porter, H. Richter, S. Taylor and S. P. Vickers, *Bioorg. Med. Chem. Lett.*, 2005, **15**, 3604.
- 12 (a) Z. Fan, Z.-H. Sun, Z. Liu, Y.-C. Chen, H.-X. Liu, H.-H. Li and W.-M. Zhang, *Mar. Drugs*, 2016, 14, 164; (b) S. Soldatouab and B. J. Baker, *Nat. Prod. Rep.*, 2017, 34, 585.
- C. Dong, Y. Fan, K. Leftheris, S. Lotesta, S. B. Singh, C. Tice,
 W. Zhao, Y. Zheng and L. Zhuang, *World Pat.*, WO2013138568A1, 2003.
- 14 (a) B. Sundararaju, Z. Tang, M. Achard, G. V. M. Sharma, L. Toupet and C. Bruneau, Adv. Synth. Catal., 2010, 352, 3141; (b) K. Yuan, F. Jiang, Z. Sahli, M. Achard, T. Roisnel and C. Bruneau, Angew. Chem., Int. Ed., 2012, 51, 8876.

40

1

5

10

15

20

30

35

45

50

30

40

45