

# Synthesis of both enantiomers of ferrocene[1,2-c]1H-quinolin-2-one by diastereoselective deproto-zincation of sugar-derived ferrocene esters

Aare Sreeshailam, Gandrath Dayaker, D. Venkata Ramana, Floris Chevallier, Thierry Roisnel, Shinsuke Komagawa, Ryo Takita, Masanobu Uchiyama, Palakodety Radha Krishna, Florence Mongin

### ▶ To cite this version:

Aare Sreeshailam, Gandrath Dayaker, D. Venkata Ramana, Floris Chevallier, Thierry Roisnel, et al.. Synthesis of both enantiomers of ferrocene[1,2-c]1H-quinolin-2-one by diastereoselective deproto-zincation of sugar-derived ferrocene esters. RSC Advances, 2012, 2, pp.7030-7032. 10.1039/c2ra21045b. hal-01053780

### HAL Id: hal-01053780 https://univ-rennes.hal.science/hal-01053780

Submitted on 1 Aug 2014

**HAL** is a multi-disciplinary open access archive for the deposit and dissemination of scientific research documents, whether they are published or not. The documents may come from teaching and research institutions in France or abroad, or from public or private research centers.

L'archive ouverte pluridisciplinaire **HAL**, est destinée au dépôt et à la diffusion de documents scientifiques de niveau recherche, publiés ou non, émanant des établissements d'enseignement et de recherche français ou étrangers, des laboratoires publics ou privés.

## Synthesis of both enantiomers of ferrocene[1,2-c]1H-quinolin-2-one by diastereoselective deproto-zincation of sugar-derived ferrocene esters

Aare Sreeshailam,<sup>a,b</sup> Gandrath Dayaker,<sup>a,b</sup> D. Venkata Ramana,<sup>a,b</sup> Floris Chevallier,<sup>a</sup> Thierry Roisnel,<sup>c</sup> Shinsuke Komagawa,<sup>d,e</sup> Ryo Takita,<sup>d,e</sup> Masanobu Uchiyama,<sup>\*d,e</sup> Palakodety Radha Krishna\*<sup>b</sup> and s Florence Mongin\*<sup>a</sup>

Received (in XXX, XXX) Xth XXXXXXXXX 20XX, Accepted Xth XXXXXXXXX 20XX DOI: 10.1039/b000000x

Diastereoselective deproto-metallation of several sugarderived ferrocene esters using lithium-zinc bases was studied. While  $\operatorname{bis}[(R)$ -1-phenylethyl]amino as ligand afforded the diacetone-D-glucose-based  $(S_P)$ -2-iodoferrocene ester in 91% de after iodination, the  $R_P$  was synthesized from  $\alpha$ -D-glucofuranose using 2,2,6,6-tetramethylpiperidino as ligand. Both  $(R_P)$ - and  $(S_P)$ -ferrocene[1,2-c]1H-quinolin-2-one were reached by subsequent cyclizing coupling, albeit their racemization was noted.

Metallocenes have been intensively studied due to their varied applications in fields such as catalysis, materials science, and bioorganometallic chemistry. Amongst all, planar-chiral ferrocenes have attracted the attention of chemists, in particular because of their use in homogeneous asymmetric catalysis.

The presence of a heteroatom-containing substituent on ferrocenes usually directs lithiation onto the adjacent position. With the aim of obtaining enantio-enriched planar-chiral 25 derivatives, reactions of ferrocenes bearing various chiral directing groups have been documented.3b,c We have recently contributed to these studies by identifying sugar-derived esters as suitable groups to induce ferrocene diastereoselective deprotometallations using function-compatible lithium-cadmium base 30 (TMP)<sub>3</sub>CdLi (TMP = 2,2,6,6-tetramethylpiperidino) followed by iodination.4 Herein, the use of lithium-zinc combinations as nontoxic basic alternatives to achieve chemoand still diastereoselective syntheses of 2-iodoferrocene esters described. In order to access targets such as ferrocene[1,2-c]1H-35 quinolinones 1 from the latter, coupling-cyclization one-pot sequences are next considered (Scheme 1).

Scheme 1

We thus turned our attention to a variety of chiral ferrocene esters, prepared from ferrocenecarboxylic acid and the corresponding secondary alcohols **2a-g** depicted in Scheme 2 under classical conditions.<sup>5</sup> The metallation reactions were attempted in THF (tetrahydrofuran) at room temperature for 2

hours before interception with iodine (Table 1).

Scheme 2 Chiral alcohols used to prepare the ferrocene esters.

From the α-D-xylofuranose derivative 3a, using the lithiumzinc base prepared in situ from ZnCl2·TMEDA (1 equiv, TMEDA = N,N,N',N'-tetramethylethylenediamine) and TMPLi50 (3 equiv)<sup>6</sup> afforded **4a** in 86% yield but with a moderate 20% de. Subsequent reduction to 2-iodoferrocenemethanol (5) using DIBAL-H, analysis by HPLC using a chiral stationary phase, and comparison with the literature showed the predominant formation of  $\mathbf{4a}$  as  $R_{\rm P}$  diastereomer (Table 1, entry 1). When the 55 α-D-mannofuranose derivative **3b** was treated similarly, the metallation proved incomplete, affording 4b in 50% yield and a low 17% de in favor of the  $S_P$  diastereomer (Table 1, entry 2). Under the conditions used to functionalise 3a,b, the iodo derivatives 4c,d were synthesized from the inexpensive  $\alpha$ -D-60 glucofuranose derivatives 3c,d in 86-87% yield and 54-56% de (major  $S_P$  diastereomer, Table 1, entries 3,4). Involving the  $\alpha$ -Dallofuranose derivative 3e in the reaction, a good conversion was observed but with a disappointing 32% de in favor of the  $S_P$ diastereomer (Table 1, entry 5). In order to evaluate more metal-65 coordinating groups, the α-D-xylofuranose derivative 3f was tested using 1.5 equiv of base, giving 4f in 70% yield and a low de (Table 1, entry 6). With the  $\alpha$ -D-glucofuranose derivative 3g, both diastereomers were separated and the major one, isolated in 35% yield, proved to be the  $R_P$  (Table 1, entry 7).

**Table 1** Metallation of the chiral ferrocenecarboxylates **3a-g** using the lithium-zinc base prepared from ZnCl<sub>2</sub>·TMEDA (1 equiv) and TMPLi (3 equiv) before trapping with I<sub>2</sub> (3 equiv).

Fe	Z CO₂R	1) Li-Zn base THF * tt, 2 h 2) l <sub>2</sub> Fe CO <sub>2</sub> R*	1) DIBAL-H THF 0 °C, 1 h 2) H <sub>2</sub> O	
3		4	5	
Entry	3	<b>4</b> , yield (%), de <sup>a</sup> (%)	<b>5</b> , yield (%), ee <sup>b</sup> (%)	
1	3a	<b>4a</b> , 86, 20	$61, 22 (R)^c$	
2	3b	<b>4b</b> , $50^d$ , 17	$(S)^{c,e}$	
3	3c	<b>4c</b> , 86, 54	$(S)^{c,e}$	
4	3d	<b>4d</b> , 87, 56	96, 57 ( <i>S</i> ) <sup>c</sup>	
5	3e	<b>4e</b> , 64 <sup>d</sup>	86, 32 (S) <sup>c</sup>	
$6^f$	3f	<b>4f</b> , 70	91, 11 ( <i>S</i> ) <sup>c</sup>	
7 <sup>g</sup>	3g	$R_{P}$ -4g, 35 and $S_{P}$ -4g, 12 <sup>d</sup>	81, 96 (R) and 88, 92 (S) <sup>c</sup>	

<sup>a</sup> Wherever possible, determined from the integration of the <sup>1</sup>H NMR spectrum of the crude mixture. <sup>b</sup> Determined by HPLC analysis on a chiral stationary phase (AS-H column, eluent: hexane/isopropanol 9:1, 1 mL/min, λ = 252 nm). <sup>c</sup> Absolute configuration assigned on the basis of reported data. <sup>8</sup> d Estimated yield, due to the presence of starting material. <sup>c</sup> Reduction performed on a fraction. <sup>f</sup> Using ZnCl<sub>2</sub>·TMEDA (1.5 equiv) and TMPLi (4.5 equiv). <sup>g</sup> Both diastereomers separated by column chromatography purification over silica gel.

A thorough study was then undertaken in order to evaluate the parameters responsible for the diastereoselectivity observed from 15 promising 3c (Table 2). In order to check the importance of the structure composition of the base, (TMP)<sub>2</sub>BuZnLi<sup>6b</sup> was tested; similar yield and de were obtained (Table 2, entry 2). Using hexane containing TMEDA (5 equiv)9 instead of THF still led to 4c but in lower yield and de (Table 2, entry 3). The presence of 20 TMEDA<sup>10</sup> in THF, due to the zinc source used, did not change the diastereoselectivity, as shown employing ZnCl<sub>2</sub> instead of ZnCl<sub>2</sub>·TMEDA (Table 2, entries 4,5). The addition of TMPLi (1 or 2 equiv) to a mixture of (TMP)<sub>2</sub>Zn and 3c was attempted, and led to 87-89% yield, and 64 or 72% de, respectively (Table 2, 25 entries 6,7), as if TMPLi (or aggregates containing LiCl)<sup>6c</sup> was superior to mixed ferrocenyl-TMP zincates to perform the diastereoselective reaction. Similarly, the addition of TMPLi (3 equiv) to a mixture of ZnCl2·TMEDA and 3c led to an improved de (Table 2, entry 8). The sequential addition of (TMP)<sub>2</sub>Zn and 30 TMPLi (2 equiv) was also attempted using 1,2-dimethoxyethane, 1,4-dioxane, and dimethoxymethane as solvents, but the reaction only proceeded with the latter, affording 4c in 32% yield and 51% de (Table 2, entry 9). Mixing the reagents in different orders at -30 or -50 °C before warming to rt did not change significantly 35 the diastereoselectivity (Table 2, entries 10-13).

Double asymmetric induction<sup>11</sup> using commercial (*R*)- and (*S*)-bis[1-phenylethyl]amine (PEAH) as ligand source instead of TMPH was next attempted. Thus, when the substrate was reacted with a base obtained from ZnCl<sub>2</sub>·TMEDA (1 equiv) and (*R*)- or <sup>40</sup> (*S*)-PEALi (3 equiv), **4c** was obtained in 67 and 24% yield, and 79 and 10% de, respectively (Table 2, entries 14-15). The sequential addition of the zinc diamide (1 equiv) and lithium amide (2 equiv) to the substrate being more efficient in the case of TMPH (Table 2, entry 7), we applied a similar protocol using <sup>45</sup> (*R*)-PEAH; under these conditions, both good yield and de were obtained (Table 2, entry 16).

Applied to the ester 3g, the sequential addition of  $(TMP)_2Zn$  (either prepared from  $ZnCl_2$ ·TMEDA or  $ZnCl_2$ ) and TMPLi (2 equiv) afforded  $R_P$ -4g in 51 and 57% yield, respectively.

50 **Table 2** Metallation of the chiral ferrocenecarboxylate **3c** using the lithium-zinc base prepared from ZnCl<sub>2</sub>·TMEDA (1 equiv), RLi (2 equiv) and R'Li (n equiv) before trapping with I<sub>2</sub> (3 equiv).

3с	solvent, conditions		
30	2) I <sub>2</sub>	L	
R'(n)	Solvent, conditions		

1) Li-7n hase

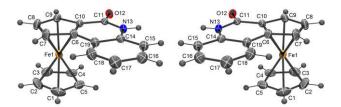
Entry	R	R'(n)	Solvent, conditions	Yield (%), de <sup>a</sup> (%)
1	TMP	TMP(1)	THF, rt, 2 h	86, 54 $(S^b)$
2	TMP	Bu(1)	THF, rt, 2 h	89, 55 (S <sup>b</sup> )
3	TMP	TMP(1)	<sup>c</sup> , rt, 2 h	$50, 42 (S^b)$
$4^d$	TMP	TMP(1)	THF, rt, 2 h	84, 56 (S <sup>b</sup> )
$5^{d,e}$	TMP	TMP(1)	THF, -30 °C to rt, 2 h	46, 53 (S <sup>b</sup> )
6 <sup>f</sup>	TMP	TMP(1)	THF, rt, 2 h	89, 64 (S <sup>b</sup> )
$7^f$	TMP	TMP(2)	THF, rt, 2 h	87, 72 $(S^b)$
8	g	TMP(3)	THF, -30 °C to rt, 2 h	$70, 68 (S^b)$
$9^{d,f}$	TMP	TMP(2)	<sup>h</sup> , rt, 2 h	$32, 51 (S^b)$
10 <sup>f</sup>	TMP	TMP(2)	THF, -30 °C to rt, 2 h	$51, 52 (S^b)$
11	TMP	TMP(2)	THF, -30 °C to rt, 2 h	64, 56 $(S^b)$
$12^d$	TMP	TMP (2)	THF, <sup>i</sup> -30 °C to rt, 2 h	$30, 56 (S^b)$
13 <sup>j</sup>	TMP	TMP(2)	THF, -50 °C to rt, 2 h	71, 56 $(S^b)$
14	$PEA^k$	$PEA^k(1)$	THF, rt, 2 h	67, 79 (S <sup>b</sup> )
15	$PEA^{l}$	PEA <sup>l</sup> (1)	THF, rt, 2 h	24, 10 (S <sup>b</sup> )
16 <sup>f</sup>	$PEA^k$	$PEA^k(2)$	THF, rt, 2 h	85, 91 (S <sup>b</sup> )

a Determined from the integration of the ¹H NMR spectrum of the crude mixture.
 b Determined after reduction using DIBAL-H by HPLC analysis on a chiral stationary phase (AS-H column, eluent: hexane/isopropanol 9:1, 1 mL/min, λ = 252 nm). ¹In hexane containing TMEDA (5 equiv).
 d Base prepared from ZnCl<sub>2</sub> instead of ZnCl<sub>2</sub>·TMEDA. ¹TMEDA slowly added at -30 °C. ¹Sequential addition of RLi and, 10 min later, R'Li. ²Substrate mixed with ZnCl<sub>2</sub>·TMEDA before reaction (no RLi used). ¹h Using dimethoxymethane as solvent. ¹Containing TMEDA (1 equiv). ¹Base transferred to the substrate. ¹k Using (R)-PEAH. ¹Using (S)-PEAH.

In order to access the quinolinones 1, the iodides  $S_{P}$ -4c and  ${}^{65}$   $R_{P}$ -4g were reacted with 2-aminophenylboronic acid. Using catalytic  $Pd(dba)_2$  (dba = dibenzylidene acetone) and triphenylphosphine, dioxane as solvent, and CsF in order to avoid the use of basic reagents,  ${}^{12}$  led to the carboxamides  $R_{P}$ -1 and  $S_{P}$ -1 through Suzuki cross-coupling and subsequent cyclization of the amino group with the ester function (Scheme 3).

Scheme 3 Cyclizing Suzuki couplings giving 1.

Crystals were analysed by X-ray diffraction and a structure referring to the non-chiral space group R-3 was obtained (Figure 1). This result is not sufficient to claim racemization, 13 but led us to check this possibility using HPLC on chiral phases. The interconversion (*R*<sub>P</sub>-1 *vs S*<sub>P</sub>-1) was noted in solution; 14 without solvent, it could be stopped at temperatures below -20 °C.



**Figure 1** ORTEP diagrams (30% probability) of  $R_P$ -1 and  $S_P$ -1.

Lithiation experiments on aryl carboxamides showed that the orientation of the function has an impact on the efficiency of the 5 ortho-metallations, which increases with the coplanarity of the oxygen and activated hydrogen with the ring. 15 A rationalization of the diastereoselectivity observed using 3c was thus attempted by identifying more stable conformers. The geometrical (local stabilization) optimization was performed by changing the 10 dihedral angle between the upper plane of the ferrocenyl moiety and the ester carbonyl group (B3LYP/6-31G(d), structure of the ferrocenyl group fixed). The dihedral angle was fixed with 30° intervals from 0° to 330°. Two most stable structures, with dihedral angles of 0° (to give the major diastereomer) and 180° 15 (to give the minor diastereomer), were identified and calculated in greater detail (M06/LanL2DZ(Fe)&6-31G(d)) at around 0° and 180°. The conformation with the dihedral angle of -6° proved 4.6 kcal.mol<sup>-1</sup> lower in energy that of 190° (Figure 2, left). These calculated results are in accordance with the observed 20 diastereoselectivity in the deproto-metallation of 3c using the lithium-zinc combination (Scheme 4). It is interesting to note that the structure obtained by X-ray diffraction of suitable crystals of **3c** corresponds to the most stable conformer (Figure 2, right).

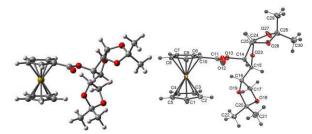
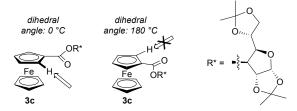


Figure 2 Calculated most stable conformer (M06/LanL2DZ(Fe)&6-31G(d)) and ORTEP diagram (30% probability) of 3c.



**Scheme 4** Observed diastereoselectivity in the deproto-metallation of **3c**.

### **Conclusions**

Sugar-based ferrocene esters were deproto-metallated by using mixed lithium-zinc amido-based bases, with diastereoselectivities up to 91% under the 'double asymmetric induction' protocol.

The authors gratefully acknowledge Institut Universitaire de France, Région Bretagne (financial support to A.S. and G.D.), 35 University of Rennes 1 and CNRS (financial support to G.D. and D.V.R.). This research has also been performed as part of the

Indo-French "Joint Laboratory for Sustainable Chemistry at Interfaces". The calculations were performed by using the RIKEN Integrated Cluster of Clusters (RICC) facility.

#### 40 Notes and references

<sup>a</sup> Chimie et Photonique Moléculaires, UMR 6226 Institut des Sciences Chimiques de Rennes, CNRS-Université de Rennes 1, Bâtiment 10A, Case 1003, Campus Scientifique de Beaulieu, 35042 Rennes, France. E-mail: florence.mongin@univ-rennes1.fr; Fax: +33-2-2323-6955.

 45 <sup>b</sup> D-211, Discovery Laboratory, Organic and Biomolecular Chemistry Division, CSIR-Indian Institute of Chemical Technology, Hyderabad-500607, India. E-mail: prkgenius@iict.res.in; Fax: +91-40-27160387.
 <sup>c</sup> Centre de Diffractométrie X, UMR 6226 Institut des Sciences Chimiques de Rennes, CNRS-Université de Rennes 1, Bâtiment 10B, Campus

50 Scientifique de Beaulieu, 35042 Rennes, France.

<sup>d</sup> Graduate School of Pharmaceutical Sciences, The University of Tokyo,
 7-3-1 Hongo, Bunkyo-ku, Tokyo 113-0033, Japan.
 E-mail: uchiyama@mol.f.u-tokyo.ac.jp

<sup>e</sup> Advanced Elements Chemistry Research Team, RIKEN-ASI, 2-1

55 Hirosawa, Wako-shi, Saitama 351-0198, Japan.

- † Electronic Supplementary Information (ESI) available: procedures, X-ray diffraction analysis and CIF files of 1 (CCDC 872139) and 3c (CCDC 798863), NMR spectra of 1, geometrical optimization of 3c and computational details. See DOI: 10.1039/b000000x/
- 1 N. J. Long, Angew. Chem. Int. Ed. Engl., 1995, 34, 21-38.
- D. R. van Staveren and N. Metzler-Nolte, *Chem. Rev.*, 2004, 104, 5931-5985.
- (a) A. Togni and T. Hayashi, Ferrocene, VCH Verlagsgesellshaft, Weinheim, 1995; (b) R. C. J. Atkinson, V. C. Gibson and N. J. Long, Chem. Soc. Rev., 2004, 33, 313-328; (c) W.-P. Deng, V. Snieckus and C. Metallinos, Chiral Ferrocenes in Asymmetric Catalysis: Synthesis and Applications, Wiley-VCH, Weinheim, 2010.
- 4 (a) A. Sreeshailam, G. Dayaker, F. Chevallier, T. Roisnel, P. Radha Krishna and F. Mongin, Eur. J. Org. Chem., 2011, 3715-3718; (b) G. Dayaker, A. Sreeshailam, F. Chevallier, T. Roisnel, P. Radha Krishna
- and F. Mongin, Chem. Commun., 2010, 46, 2862-2864.
- A. Rauf and H. Parveen, Eur. J. Lipid Sci. Technol., 2004, 106, 97-100.
- (a) J. M. L'Helgoual'ch, A. Seggio, F. Chevallier, M. Yonehara, E. Jeanneau, M. Uchiyama and F. Mongin, J. Org. Chem., 2008, 73, 177-183; (b) K. Snégaroff, S. Komagawa, F. Chevallier, P. C. Gros, S. Golhen, T. Roisnel, M. Uchiyama and F. Mongin, Chem. Eur. J., 2010, 16, 8191-8201; (c) P. García-Álvarez, R. E. Mulvey and J. A. Parkinson, Angew. Chem. Int. Ed., 2011, 50, 9668-9671.
- 80 7 T. Pickett, E., F. Roca, X. and C. Richards, J., J. Org. Chem., 2003, 68, 2592-2599.
  - 8 A. Patti, D. Lambusta, M. Piattelli and G. Nicolosi, *Tetrahedron: Asymmetry*, 1998, **9**, 3073-3080.
- A. Seggio, M.-I. Lannou, F. Chevallier, D. Nobuto, M. Uchiyama, S.
  Golhen, T. Roisnel and F. Mongin, *Chem. Eur. J.*, 2007, 13, 9982-9989.
- R. R. Fraser and T. S. Mansour, *Tetrahedron Lett.*, 1986, 27, 331-334.
- 11 C. Metallinos and V. Snieckus, Org. Lett., 2002, 4, 1935-1938.
- 90 12 S. W. Wright, D. L. Hageman and L. D. McClure, J. Org. Chem., 1994, 59, 6095-6097.
- J.-P. Djukic, A. Hijazi, H. D. Flack and G. Bernardinelli, *Chem. Soc. Rev.*, 2008, 37, 406-425.
- 14 Concerning previously reported rt racemization of ferrocenes, see for example: M. Tsukazaki, M. Tinkl, A. Roglans, B. J. Chapell, N. J. Taylor and V. Snieckus, *J. Am. Chem. Soc.*, 1996, **118**, 685-686.
- (a) P. Beak and A. I. Meyers, Acc. Chem. Res., 1986, 19, 356-363;
  (b) P. Beak, S. T. Kerrick and D. J. Gallagher, J. Am. Chem. Soc., 1993, 115, 10628-10636;
  (c) M. C. Whisler, S. MacNeil, V. Snieckus and P. Beak, Angew. Chem. Int. Ed., 2004, 43, 2206-2225.
- 16 The calculations using the SCRF method (PCM, solvent = THF) gave similar results. For details, see ESL<sup>†</sup>

Graphical and textual abstract for the contents pages.

$$\begin{array}{c} O \\ O \\ Fe \end{array} \begin{array}{c} O \\ P$$

 $(R_{\rm P})$ - and  $(S_{\rm P})$ -ferrocene[1,2-c]1H-quinolin-2-one were synthesized from sugar-derived ferrocene esters using diastereoselective deprotometallation by lithium-zinc combinations followed by iodination and cyclizing coupling.